







# Condition Monitoring and Diagnostic Solutions SensoNODE<sup>™</sup> Sensors and Software

Sensors, Software, and Accessories Catalog 3864 USA | April 2020





ENGINEERING YOUR SUCCESS.

# **Quick Coupling Division Locations**







Grantsburg, WI



Chetek, WI



Union City, PA

#### 

#### FAILURE OR IMPROPER SELECTION OR IMPROPER USE OF THE PRODUCTS DESCRIBED HEREIN OR RELATED ITEMS CAN CAUSE DEATH, PERSONAL INJURY AND PROPERTY DAMAGE.

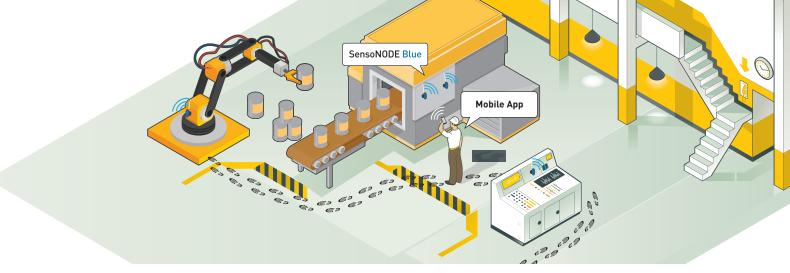
• This document and other information from Parker Hannifin Corporation, its subsidiaries and authorized distributors provide product or system options for further investigation by users having technical expertise.

• The user, through its own analysis and testing, is solely responsible for making the final selection of the system and components and assuring that all performance, endurance, maintenance, safety and warning requirements of the application are met. The user must analyze all aspects of the application, follow applicable industry standards, and follow the information concerning the product in the current product catalog and in any other materials provided from Parker or its subsidiaries or authorized distributors.

• To the extent that Parker or its subsidiaries or authorized distributors provide component or system options based upon data or specifications provided by the user, the user is responsible for determining that such data and specifications are suitable and sufficient for all applications and reasonably foreseeable uses of the components or systems.

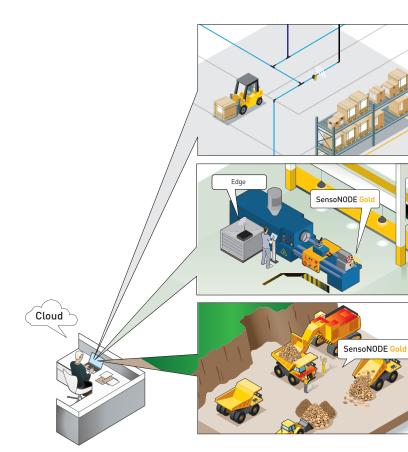
#### Offer of Sale

The items described in this document are hereby offered for sale by Parker Hannifin Corporation, its subsidiaries or its authorized distributors. This offer and its acceptance are governed by the provisions stated in the "Offer of Sale."



# **Table of Contents**

Introduction	-5
Product Comparison	6
Route-Based Monitoring - SensoNODE <sup>™</sup> Blue	7
Pressure Sensors8	-9
Temperature Sensors 10-	11
Humidity Sensors12-	13
Flexible Displacement Sensors	15
Analog Connector	17
Level Wireless Kit	19
Flow Wireless Kit 20-1	21
ServiceJunior™ CONNECT 22-:	23
Wired Power Supply	24
Voice of the Machine™ Mobile App	
Continuous Remote Monitoring - SensoNODE™ Gold 28-2	29
Voice of the Machine™ Cloud Software	30
Voice of the Machine™ Edge Software	31
Pressure Sensors	33
Temperature Sensors	35
Humidity Sensors	37
Analog Connector	39
Loop Analog Connector 40-/	41
Voltage Connector 42-	
Current Sensors	45
Vibration Sensors 46-4	47
Flexible Displacement Sensors	49
Fill Level Sensors 50-	51
Level Wireless Kit	53
Flow Wireless Kit	55
Gateway System	56
Repeater	57
Wired Power Supply	
Accessories	60





# Parker's IoT-Empowered Solutions

The Internet of Things (IoT) has changed the way manufacturing works, and you can't afford to be left behind. Global competitiveness drives companies to find new ways to improve efficiency and product quality, and incorporating IoT-enabled solutions into your operations ensures your company is moving forward.

Traditional condition monitoring means taking measurements on certain pieces of equipment or processes one at a time, either for diagnostics or performance analysis. While reliable, it can be an inaccurate, labor-intensive process that takes up valuable man-hours and creates potentially dangerous situations for workers...in short; it costs companies time and money.

Parker's **SensoNODE<sup>™</sup> Sensors** and **Voice of the Machine<sup>™</sup> Software** are IoT-empowered solutions that create new, advanced condition monitoring possibilities to **reduce downtime** and **decrease mainte-nance costs**, helping you to **maintain production** and **improve efficiency**.



Voice of the Machine is a centralized strategy to ensure standardization across all Parker IoT-empowered products. Voice of the Machine solutions assure you of component-level IoT that is interoperable, secure, scalable and easy-to-use.

Parker's advanced condition monitoring solutions listen to the Voice of the Machine, allowing you to:

- Reduce your risk, maintenance costs, and unplanned downtime
- Uncover operational and performance improvements
- Make informed, more confident decisions and enjoy greater peace of mind
- Leverage Parker's expertise to employ easy, cost-effective condition monitoring



# Streamline Your Work with Advanced Condition Monitoring and Diagnostics

Advanced condition monitoring replaces the laborious, time-consuming process of walking from asset to asset, checking manual gauges, taking hand-written notes, and then spending the time to crunch those numbers.

Wirelessly get measurements without interrupting production.

- Identify issues before they escalate
- Reduce downtime
- Decrease maintenance costs

- Avoid dangerous situations
- Make better, more informed decisions
- Improve labor efficiency

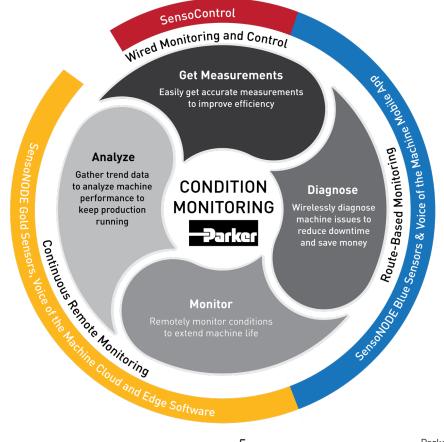
When used together, SensoNODE Sensors and Voice of the Machine Software create an advanced condition monitoring solution that delivers vital measurement data to help drive optimal tactical, operational, and strategic decisions, leading to maximum uptime.

# Route-Based Monitoring - No network required (SensoNODE Blue and Mobile App)

- Short-term monitoring when you need it
- Aids diagnostic efforts
- Take measurements from individual machines
- Wireless solution for on-site monitoring
- Export recorded measurements

# Continuous Remote Monitoring - Network-based (SensoNODE Gold and Cloud/Edge)

- Long-term and immediate health of machines and processes are viewable around the globe
- Ideal for environments where assets are mission critical, and shutdowns are costly
- User selectable measurement data storage
- Remote solution accessible anywhere, anytime
- Get notified automatically of discrepancies





# **Condition Monitoring Solutions**

	SensoControl	SensoNODE Blue and Mobile App	SensoNODE Gold and Edge	SensoNODE Gold and Cloud
Primary Application				
Wireless Continuous Remote Monitoring			√ V	V
Wireless Route-Based Monitoring		V		
Diagnostics	V	V		
Communication Method				
Sub-GHz Wireless			√	V
Bluetooth Low Energy (BLE)		V		
Wires	V			
Key Features				1
Alert Notifications - Text, Email			√	V
In-Use Alarms		V	V	V
Export and Share Data	V	V	V	V
Recordings	V	V	V	V
View Historical Data			V	V
Configurable Dashboards		V	V	V
Functions or Calculations	V	V	V	V
Configurable Units of Measure	v	V	√	√.
Multiple Visualizations	V	V	V	V
Viewable on Multiple Devices		٧*	<u>√</u>	V
Add Sensors Instantly	V	V	V	V
Fastest Measurement Rate	1 millisecond **	1 second	750 milliseconds	20 seconds
Pressure Spike and Drop Capturing	V			
Synchronization of Measurement Inputs	V			
Battery Life	Use Dependent	Rate Dependent	Rate Dependent	Rate Dependent
FCC, IC, &/or CE Certified	V	V	<u>√</u>	√
Sensor IP Rating	IP67/IP64/IP65***	IP65	See Product Technical Data	See Product Technical Data
Data Storage		L		1
Cloud			√	V
Local Server			V	
Mobile Device		V		
Handheld Meter	V			
Interface				
Desktop/Laptop	V		V	٧
Mobile App		√		
Handheld Meter	V			
Other				
Software License			V	
Optional Cellular Subscription				√
Internet/WiFi/LAN Required			V	V
Collection Server Required			√	√
Site Survey Required			· · · · · · · · · · · · · · · · · · ·	√ 
Site Survey Required			Ÿ	v

\*In Broadcast Mode Only \*\*0.1ms Available on ServiceMaster+ \*\*\*Varies with Handmeters



# **Route-Based Monitoring and Diagnostics**

Parker's route-based monitoring and diagnostics allow workers to take instant measurements of individual assets wirelessly, and record those measurements using their mobile device. Compared to traditional, wired gauges, users spend less time getting measurements, and can avoid potentially unsafe working conditions; e.g. monitoring mobile equipment.

Parker's SensoNODE Blue Sensors and Voice of the Machine Mobile Software deliver an IoT solution where hardware and software work together to provide measurements and diagnostics across multiple applications and industries.

Ideal for quick, accurate diagnostics, SensoNODE Blue and Voice of the Machine help companies:

- Get accurate measurements
- Gather measurements from a distance without interrupting production
- Avoid potentially dangerous situations
- Diagnose issues quickly
- Improve work efficiency
- Share data direct from your mobile device

## SensoNODE Blue Sensors and Voice of the Machine Software

**SensoNODE Blue** is Parker's series of Bluetooth-enabled sensors. Compact, energyefficient, and wireless, they are designed to provide simple and useful solutions for diagnostic and condition monitoring applications with mobile devices. SensoNODE monitors asset measurements to help predict problems and prevent downtime.

#### Why Blue?

- Accurate measurements
- Easy installation
- No network required
- Wireless installation removes challenges of wired systems
- No external power source required
- Ultra-low battery consumption for up to five years of battery life\*
- Sealed sensor housing ideal for harsh environments
- Compact lightweight design
- LED indicators aid in identifying sensor status
- \* Not continuous use

**Voice of the Machine Mobile App** allows users to receive measurements direct to their mobile devices. The app compiles the data and presents it in a way that makes sense to a user's operation, allowing them to track data immediately, and receive user-defined alarms for unplanned condition changes that may damage assets. Mapping and dashboard functions allow you to customize data visualization.

#### Why Mobile App?

- Measurements delivered to your mobile device
- Easy-to-use interface
- Customizable dashboards
- Mapping function
- Set your own alarm thresholds of measurements (min/max)
- Alerted when outside of defined thresholds
- Name sensors so they are easily identifiable
- Easy-to-understand trend charts
- Multiple users can access data from their mobile device
- Export data for analysis, sharing, and retention



# SensoNODE<sup>™</sup> Blue

## Pressure



#### Features:

- Available in a variety of pressure ranges from -14.5 psi to 8700 psi.
- User-definable measurement units (psi/bar) for convenient and familiar data readings.
- Port options: Male NPT or SAE thread and EMA or PD quick couplers for fast and easy connecting.
- Corrosion resistant materials for challenging environments.
- Sensor also provides ambient temperature values.
- User selectable measurement and broadcast intervals. Refer to Voice of the Machine Mobile App for more information about capabilities and modalities.

Sensor Technical Data							
Housing Material	Polycarbonate	Polycarbonate	Polycarbonate	Polycarbonate	Polycarbonate	Polycarbonate	Polycarbonate
Port	1/4" Male NPT	1/4" Male NPT	1/4" Male NPT	-4 SAE	-4 SAE	-4 SAE	-4 SAE
Wetted Parts Material	17-4 Stainless	17-4 Stainless	17-4 Stainless	17-4 Stainless and Nitrile	17-4 Stainless and Nitrile	17-4 Stainless and Nitrile	17-4 Stainless and Nitrile
Measurement Range (pressure)	-14.5 to 14.5 psi [-1 to 1 bar]	0-150 psi [10 bar]	0-232 psi [16 bar]	0-1500 psi [100 bar]	0-3625 psi [250 bar]	0-5800 psi [400 bar]	0-8700 psi [600 bar]
Max. Overload Pressure	29 psi	225 psi	350 psi	2250 psi	5440 psi	8700 psi	13,050 psi
Burst Pressure	Зx	4x	4x	4x	4x	4x	4x
Accuracy (at 77°F/ 25°C)	1.5%	1.5%	1.5%	1.5%	1.5%	1.5%	1.5%
Resolution	.01 psi	.1 psi	.1 psi	1 psi	1 psi	1 psi	1 psi
Measurement and Broadcast Interval	User Selectable	User Selectable	User Selectable	User Selectable	User Selectable	User Selectable	User Selectable
Response Time (min)	1 sec	1 sec	1 sec	1 sec	1 sec	1 sec	1 sec
Ambient Temperature* (battery limited)	-4°F to 158°F [-20°C to 70°C]	-4°F to 158°F [-20°C to 70°C]	-4°F to 158°F [-20°C to 70°C]	-4°F to 158°F [-20°C to 70°C]	-4°F to 158°F [-20°C to 70°C]	-4°F to 158°F [-20°C to 70°C]	-4°F to 158°F [-20°C to 70°C]
Fluid Media Temperature Range	-40°F to 185°F [-40°C to 85°C]	-40°F to 185°F [-40°C to 85°C]	-40°F to 185°F [-40°C to 85°C]	-40°F to 185°F [-40°C to 85°C]	-40°F to 185°F [-40°C to 85°C]	-40°F to 185°F [-40°C to 85°C]	-40°F to 185°F [-40°C to 85°C]
Full Range Life Cycles	> 1 million	> 1 million	> 1 million	> 1 million	> 1 million	> 1 million	> 1 million
Certifications	FCC, IC, CE	FCC, IC, CE	FCC, IC, CE	FCC, IC, CE	FCC, IC, CE	FCC, IC, CE	FCC, IC, CE
Battery (Panasonic is recommended brand)	CR123A	CR123A	CR123A	CR123A	CR123A	CR123A	CR123A
IP Rating	IP65	IP65	IP65	IP65	IP65	IP65	IP65

Note: Consult QCD for other port options, pressure ratings, and port seal materials.

\*Ambient temperature range can be broadened by installing Wired Power Adapter (SNWP2-B)

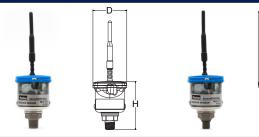


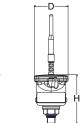
# SensoNODE<sup>™</sup> Blue

Pressure



**Pressure Sensors** 





Part Number	Pressure Rating psi [bar]	Port	D	Н
SNPT2-1-B-4MP	-14.5 to 14.5 [-1 to1]	<sup>1/4"</sup> Male NPTF	ø1.88" [48mm]	2.66" [68mm]
SNPT2-10-B-4MP	0-150 [10]	<sup>1/4"</sup> Male NPTF	ø1.88" [48mm]	2.66" [68mm]
SNPT2-16-B-4MP	0-232 [16]	1/4" Male NPTF	ø1.88" [48mm]	2.66" [68mm]
SNPT2-100-B-4M0	0-1500 [100]	-4 SAE	ø1.88" [48mm]	2.72" [69mm]
SNPT2-250-B-4M0	0-3625 [250]	-4 SAE	ø1.88" [48mm]	2.72" [69mm]
SNPT2-400-B-4M0	0-5800 [400]	-4 SAE	ø1.88" [48mm]	2.72" [69mm]
SNPT2-600-B-4M0	0-8700 [600]	-4 SAE	ø1.88" [48mm]	2.72" [69mm]

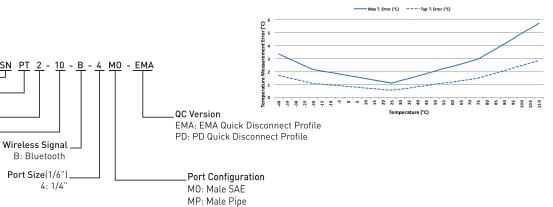
#### **Quick Couplers**



Part Number	Pressure Rating psi [bar]	Port	D	Н
SNPT2-100-B-4M0-EMA	0-1500 [100]	EMA	ø1.88" [48mm]	4.00" [101mm]
SNPT2-250-B-4M0-EMA	0-3625 [250]	EMA	ø1.88" [48mm]	4.00" [101mm]
SNPT2-400-B-4M0-EMA	0-5800 [400]	EMA	ø1.88" [48mm]	4.00" [101mm]
SNPT2-600-B-4MO-EMA	0-8700 [600]	EMA	ø1.88" [48mm]	4.00" [101mm]
SNPT2-100-B-4M0-PD	0-1500 [100]	PD	ø1.88" [48mm]	4.40" [112mm]
SNPT2-250-B-4M0-PD	0-3625 [250]	PD	ø1.88" [48mm]	4.40" [112mm]
SNPT2-400-B-4M0-PD	0-5800 [400]	PD	ø1.88" [48mm]	4.40" [112mm]

Note: Products in catalog are currently only for sale in U.S., Canada, and Europe except where stated otherwise.

> <u>SN PT</u> 2



600: 600 bar/8700 psi WARNING

How to Order:

SensoNODE Series Types of Sensor

Generation II .

Pressure Rating

10: 10 bar/150 psi

16: 16 bar/232 psi 100: 100 bar/1500 psi

250: 250 bar/3625 psi 400: 400 bar/5800 psi

PT: Pressure & Temperature

1: -1 to 1 bar/-14.5 to15 psi

The products listed can expose you to chemicals including Lead, which is known to the State of California to cause cancer, and to cause birth defects or other reproductive harm. For more information go to www.P65Warnings.ca.gov



**Temperature Accuracy** 

Sensor Technical Data

## Temperature



#### Features:

- User-definable measurement units (F°/C°) for convenient and familiar data readings
- Port Options: Male NPTF and SAE
- Corrosion-resistant materials for challenging environments.
- User-selectable measurement and broadcast intervals. Refer to Voice of the Machine Mobile App for more information about capabilities and modalities.
- Available in unique foot and clamp designs for quick attachment to pipe or hard tubing.

Sensor Technical Data			,			
Housing Material	Polycarbonate	Polycarbonate	Polycarbonate	Polycarbonate	Polycarbonate	Nylon
Port	1/4" Male NPTF	-4 SAE	1/4" Male NPTF	-4 SAE	Foot	Clamp
Wetted Parts Material	17-4 Stainless	17-4 Stainless and Nitrile	17-4 Stainless	17-4 Stainless and Nitrile	Stainless	Stainless
Measurement Range (Fluid Temperature)	-40°F to 230°F [-40°C to 110°C]	-40°F to 257°F [-40°C to 125°C]	-40°F to 257°F [-40°C to 125°C]			
Working Pressure	0-10k psi [0-700 bar]	0-9k psi [0-630 bar]	0-1500 psi [0-100 bar]	0-1500 psi [0-100 bar]	N/A	N/A
Max. Overload Pressure	Зx	Зx	2x	2x	N/A	N/A
Burst Pressure	4x	4x	Зx	Зx	N/A	N/A
Accuracy (at 77°F/ 25°C)	±3.0%	±3.0%	±3.0%	±3.0%	±5.0%	±5.0%
Resolution (from 14°F to 120°F) [-10°C to 44.8°C]	1°F [.56°C]	1°F [.56°C]	1°F [.56°C]	1°F [.56°C]	2°F [1.12°C]	2°F [1.12°C]
Measurement and Broadcast Intervals	User Selectable	Measurement Only (1 sec)				
Response Time (minimum)	1 sec					
Ambient Temperature (battery limited)*	-4°F to 158°F [-20°C to 70°C]					
Full Range Life Cycles	> 1 million					
Certifications	FCC, IC, CE					
Battery (Panasonic is recommended brand)	CR123A	CR123A	CR123A	CR123A	CR123A	CR2450
IP Rating	IP65	IP65	IP65	IP65	IP65	IP65


Note: Consult QCD for other port options and port seal materials.

\*Ambient temperature range can be broadened by installing Wired Power Adapter (SNWP2-B)





**Temperature Sensors – Ported** 





WARNING

The products listed can expose you to chemicals including Lead, which is known to the State of California to cause cancer, and to cause birth defects or other reproductive harm. For more information go to www.P65Warnings.ca.gov



## Humidity



#### Features:

- 0-100% relative humidity.
- Ideal for ambient condition and inert compressed gas monitoring applications.
- NPTF port to make plumbing and connecting easier and faster.
- Optimal mounting orientation is vertical with port facing down to prevent moisture collection.
- Sensor also provides gas temperature values.
- User-selectable measurement and broadcast intervals. Refer to the Voice of the Machine Mobile App for more information about capabilities and modalities.

Sensor Technical Data				
Housing Material	Polycarbonate			
Port	1/4" Male NPTF			
Wetted Parts Material	Brass, Nitrile, Urethane, and GORE-TEX®			
Measurement Range (Humidity)	0-100% RH			
Working Pressure	0-150 psi [10 bar]			
Max. Overload Pressure	150 psi Max [10 bar]			
Burst Pressure	4x			
Accuracy (77°F/25°C, 20% RH to 80% RH, at ambient pressure)	±5% RH Max			
Resolution (at 77°F/25°C)	0.1% RH			
Measurement and Broadcast Interval	User Selectable			
Response Time (from 33% to 75% RH)	10 secs			
Ambient Temperature (battery limited)*	-4°F to 158°F [-20°C to 70°C]			
Temperature Accuracy (from 14°F to 185°F [-10°C to 85°C])	±1.0°F [±0.5°C]			
Full Range Life Cycles	> 1 million			
Certifications	FCC, IC, CE			
Battery (Panasonic is recommended brand)	CR123A			
IP Rating	IP65			

\*Ambient temperature range can be broadened by installing Wired Power Adapter (SNWP2-B)

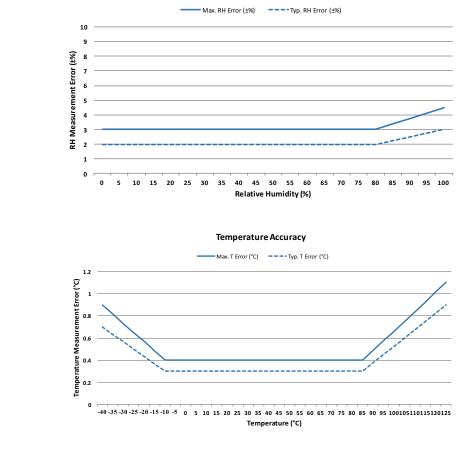


## Humidity



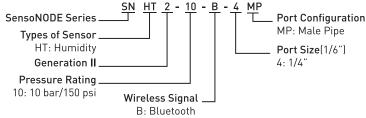
Humidity Sensors				
	1			
Part Number	RH Range	Port	D	Н
SNHT2-10-B-4MP	0-100%	<sup>1/4"</sup> Male NPTF	ø1.88" [48mm]	2.66" [68mm]

Note: Products in catalog are currently only for sale in U.S., Canada, and Europe except where stated otherwise.



**RH Accuracy** 

How to Order:



The products listed can expose you to chemicals including Lead, which is known to the State of California to cause cancer, and to cause birth defects or other reproductive harm. For more information go to www.P65Warnings.ca.gov



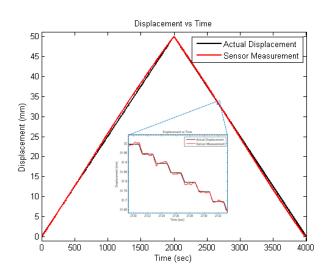


#### Features:

- Magnetic base for tool free mounting.
- Threaded stud port provides alternative mounting option where magnetic base is not suitable.
- Soft, thin and conformable sensors.
- Reliable accurate measurements while being strained up to 100% for millions of cycles.
- Resilient silicone rubber that can withstand harsh environments.

Sensor Technical Data		
Active Area Dimensions	50mm x 14mm	100mm x 14mm
Maximum Extension	100mm	200mm
Resolution	±0.1% strain FS (±50µm)	±0.1% strain FS (±100µm)
Sensitivity	0.026% strain FS (13µm)	0.026% strain FS (26µm)
Linearity	±1% FS	±1% FS
Hysteresis	±1% FS	±1% FS
Stiffness	0.15 N/mm	0.15 N/mm
Measurement Outputs	Percent strain in 100ths of a percent of length of active area; temperature in °C or °F	Percent strain in 100ths of a percent of length of active area; temperature in °C or °F
Sampling Rate	1Hz for standard configuration	1Hz for standard configuration
Ambient Temperatures	-40°F to +185°F, [-40°C to +85°C]	-40°F to +185°F, [-40°C to +85°C]
Full Range Life Cycles	> 5 million	> 5 million
IP Rating	IP67	IP67

Transmitter Technical Data					
Base Material	Aluminum				
Housing Material	Polycarbonate				
Measurement and Broadcast Interval	User Selectable				
Temperature Range with Wired Power	-40°F-185°F				
Temperature Range with Battery	-4°F-158°F				
Certifications	FCC, IC, CE				
Battery (Panasonic is recommended brand)	CR123A				
IP Rating	IP65				






# SensoNODE™ Blue





	1.890) Birmmj LLBEL O	ILENGTH ± .020)	(.502) (12.75mm) A
Part Number	Sensor Length (L)	Sensor Width (W)	Cable Length
EAPS-50HD	1.97" [50mm]	0.67" [17mm]	18" [457.2mm]
EAPS-100HD	3.94" [100mm]	0.67" [17mm]	18" [457.2mm]

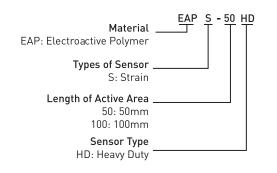
Transmitter



Part Number	Base Mounting Thread	D	Н	L				
SNES2-B	1/4-28 UNF x 0.45" [11mm]	2.11" [54mm]	2.67" [68mm]	2.41" [61mm]				

Note: Products in catalog are currently only for sale in U.S., Canada, and Europe except where stated otherwise.

#### How to Order:





The products listed can expose you to chemicals including Lead, which is known to the State of California to cause cancer, and to cause birth defects or other reproductive harm. For more information go to www.P65Warnings.ca.gov



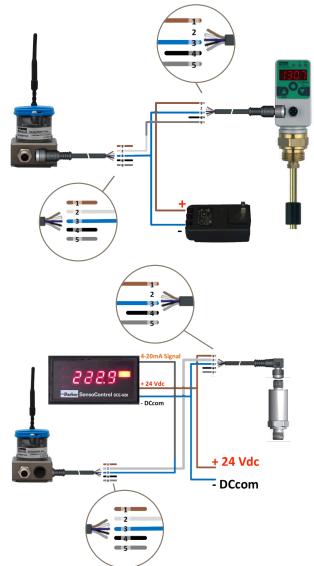
## Analog Connector



Transmitter Technical Data	
Base Material	Aluminum
Housing Material	Polycarbonate
Accuracy	0.5% (additive to source)
Resolution	0.1%
Temperature Range with Wired Power	-40°F-185°F
Temperature Range with Battery	-4°F-158°F
Measurement and Broadcast Interval	User Selectable
Full Range Life Cycles	> 1 million
Certifications	FCC, IC, CE
Battery (Panasonic is recommended brand)	CR123A
IP Rating	IP65

#### Features:


- Connects inline with any 4-20mA Sensor.
- Integrates hard wired sensors into wireless Voice of the Machine Software.
- Does not require reprogramming of existing control system
- Magnetic base for tool free mounting.
- Threaded stud port provides alternative mounting options where magnetic base is not suitable.
- Definable mapping feature in Voice of the Machine Mobile App to present 4-20mA signal in user defined units.
- Requires connection cable SCK-400-xx-xx in conjunction with transmitter and 4-20mA Sensor.







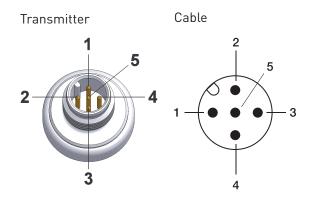
#### 4-20mA Transmitter



Note: Products in catalog are currently only for sale in U.S., Canada, and Europe except where stated otherwise.

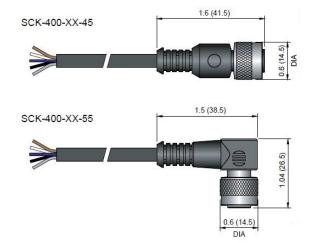
#### **Pin Assignment**

PIN	Connection Wire Color	
1	No Connection	Brown
2	4-20mA Signal In	White
3	4-20mA Signal Out	Blue
4	No Connection	Black
5	No Connection	Gray



#### M12 Connection Cable

Part Number	Cable Length	Plug-in Connector
SCK-400-02-45	6.5 ft [2m]	M12 socket, straight
SCK-400-02-55	6.5 ft [2m]	M12 socket, 90°
SCK-400-05-45	16 ft [5m]	M12 socket, straight
SCK-400-05-55	16 ft [5m]	M12 socket, 90°
SCK-400-10-45	32.5 ft [10m]	M12 socket, straight
SCK-400-10-55	32.5 ft [10m]	M12 socket, 90°



The products listed can expose you to chemicals including Lead, which is known to the State of California to cause cancer, and to cause birth defects or other reproductive harm. For more information go to www.P65Warnings.ca.gov



# SensoNODE<sup>™</sup> Blue

## Level Wireless Kit



#### Features:

- Enables local wireless monitoring of fluid level
- Integrates seamlessly with Voice of the Machine Mobile software
- Eliminates necessity for communication cabling
- High visibility level display
- No surge pipe necessary
- Two switching outputs for independent process control

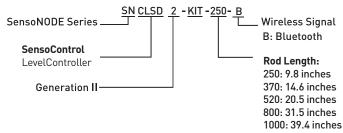
Kit Technical Data <sup>1</sup>					
SNCLSD2-KIT-	250	370	520	800	1000
Sensor length measurement range [inches (mm)]	9.8 (250)	14.6 (370)	20.5 (520)	31.5 (800)	39.4 (1000)
Active range [inches (mm)]	1.6 to 8.3 (40 to 210)	1.6 to 13 (40 to 330)	1.6 to 18.9 (40 to 480)	1.6 to 30 (40 to 760)	1.6 to 37.8 (40 to 960)
Increment size [inches (mm)]	0.2 (5)	0.2 (5)	0.2 (5)	0.4 (10)	0.4(10)
Lowest reset point RSP [inches (mm]]	1.6 (40)	1.6 (40)	1.6 (40)	1.6 (40)	1.6 (40)
Largest switching value SP [inches (mm]]	8.3 (210)	13 (330)	18.9 (480)	30 (760)	37.8 (960)

Level Controller Technical Data <sup>1</sup>		
Input Parameters		
Measuring Component	Resistance reed chain with float	
Connector thread	G3/4 BSPP; nickel-plated brass: ED soft seal NBR <sup>2</sup>	
Wetted Parts	Brass; nickel-plated brass, NBR <sup>2</sup>	
Fluid temperature range	-4 to 185°F	
Media compatibility	Water; lubricating oil; hydraulic oil	
Output Values		
Switching point accuracy	±1% FS at 77°F	
Controller Display accuracy	±1% FS ±1 digit at 77°F	
Response speed	≼700 ms	
Controller resolution	0.3 inches	
Float		
Material	NBR	
Dimensions	Ø 0.7 inches, length 1.4 inches	
Level Rod		
Material	Stainless Steel	
Dimensions	Ø 0.3 inches	
Operating pressure	14.5 psi	

Transmitter Technical Data <sup>3</sup>	
Base Material	Aluminum
Housing Material	Polycarbonate
Accuracy	0.5% (additive to source)
Resolution	0.1%
Ambient temperature (battery limited)	-4 to +158°F
Radio Certifications	FCC, IC, CE
Battery [Panasonic is recommended]	CR123A
IP Rating (Transmitter only)	IP65

<sup>1</sup>Consult Parker Catalog 4083 for additional level controller details & data <sup>2</sup>Different sealing material (FKM, EPDM, etc) upon request <sup>3</sup>Consult Analog Transmitter portion of Parker Catalog 3864 for additional details

How to Order:



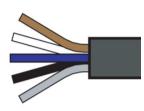




Technical Data	
	Analog Transmitter (SN322-x) The transmitter wirelessly communicates the analog signal output from the controller to the gateway receiver for monitoring the fluid level of common tanks.
	Level Controller (SCLSD-xxx-10-05) The LevelController combines the functions of a level switch, a level sensor and a level display. The LevelController is ideal for the monitoring of fluid level con- tents. The parameters are set using the keys or over a programming module.
	Mating Cable (SCK-WH-02-45-02) This connection cable (2 meter length) is uniquely designed to connect the analog signals from the controller to the wireless transmitter and switching outputs while also allowing the supply of sufficient voltage needed to power the controller.
	Power Lead (SCK-400-02-45) Connect this cable (2 meter length) via M12 plug to the mating cable to supply voltage to the system. A 15 to 30Vdc supply is required, and can be provided via flying leads from the factory DC power or the included 24Vdc power supply included within kit.
	Power Supply (SCSN-240) Provided as an easy solution to supply the appropriate voltage to the wireless kit system. Connect the appropriate Power Leads to corresponding terminals of power supply. Input Voltage: 90~264 VAC Output Voltage: 24Vdc

#### Flying Lead Wire Diagram for Level Kit (SCK-400-02-45)

PIN	Connection	Wire Color
1	V Supply	Brown
2	S2 out	White
3	0 V/GND	Blue
4	S1 out	Black
5	No Connection	Gray





The products listed can expose you to chemicals including Lead, which is known to the State of California to cause cancer, and to cause birth defects or other reproductive harm. For more information go to www.P65Warnings.ca.gov



# SensoNODE<sup>™</sup> Blue

## Flow Wireless Kit



#### Features:

- Enables local wireless monitoring of hydraulic flow
- Integrates seamlessly with Voice of the Machine Mobile software
- Eliminates necessity for communication cabling
- Turbine based measurement
- Measurement range 4 to 210 gpm
- Low flow resistance
- Capable of reverse flow measurement

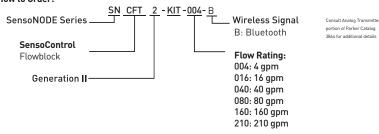
Kit Technical Data <sup>1</sup>						
SNCFT2-KIT-	004	016	040	080	160	210
Flow measuring range Qn [gpm (l/min)]	0.25 to 4 (1 to 15)	0.8 to 16 (3 to 60)	1.3 to 40 [5 to 150]	2 to 80 (8 to 300)	4 to 160 (15 to 600)	5 to 210 (20 to 800)
Accuracy (±%) FS/IR @ 21cSt.	±1%FS	±1%IR	±1%IR	±1%IR	±1%IR	±1%IR
Operating Pressure Pn [psi (bar)]	5000 (350)	5000 (350)	5000 (350)	5000 (350)	4200 (290)	5800 (400)
Ports (A-B)	3/4"-16UN #8 SAE ORB	1-1/16"-12UN #12 SAE ORB	1-1/16"-UN #12 SAE ORB	1-5/16"-12UN #16 SAE ORB	1-5/8"-12UN #20 SAE ORB	1-7/8"-12UN #24 SAE ORB
Pressure Drop ΔP [psi (bar)] @ (FS)	21 (1.5)	21 (1.5)	21 (1.5)	58 (4)	58 (4)	72 (5)
Weight [lbs (g)]	1.5 (700)	3.5 (1600)	3.5 (1600)	3.7 (1700)	6 (2700)	11 (5000)

Flow Turbine Technical Data <sup>1</sup>		
Accuracy		
Response time	50 ms	
Thermal drift	±0.05 % FS/°C	
Repeat accuracy	±0.5 % FS	
Resistance to pressure		
Qmax (gpm)	Qn × 1.1	
Overload pressure Pmax	Pn × 1.2	
Material		
Flow Turbine Housing	Aluminum	
Seal	FKM	
Wetted Path	Aluminum, steel, FKM	
Ambient Conditions		
Ambient temperature	+50 to +122°F	
Storage temperature	-4 to +176°F	
Tmax Fluid	-4 to +176°F	
Filtration	25 μm (10 μm for SNCFT2-004)	
Viscosity	15 to 100 cSt.	
Protection Class	IP66	

Transmitter Technical Dat	a²
Base Material	Aluminum
Housing Material	Polycarbonate
Accuracy	0.5% (additive to source)
Resolution	0.1%
Ambient temperature (battery limited)	-4 to +158°F
Radio Certifications	FCC, IC, CE
Battery [Panasonic is recommended]	CR123A
IP Rating (Transmitter only)	IP65

<sup>1</sup>Consult Parker Catalog 4083 for additional flow block details & data <sup>2</sup>Consult Analog Transmitter portion of Parker Catalog 3864 for additional details

How to Order:





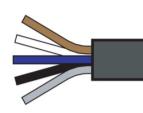
# SensoNODE<sup>™</sup> Blue



Technical Data	
	Analog Transmitter (SN322-x) The transmitter wirelessly communicates the analog signal output from the flow turbine to the gateway receiver for monitoring the condition of common hydraulic systems.
	Flow Turbine (SCFT-xxx-02-02-UNF)
	The turbine wheel is driven by the oil flow. The generated frequencies are processed through the digital electronics and influences from the disturbing flow effects are compensated for. Because of the low flow resistance Q <sub>R</sub> , the hydraulic circuit operates with very low losses.
	Reverse operation is also possible because the special vane (winged) design – so the turbine can be operated in both directions.
	The turbine casing also includes two plugged 7/16-20UN SAE ORB ports to add additional wireless pressure or temperature sensors directly in the oil flow. Please contact division for more detail.
	Mating Cable (SCK-WH-02-45-01)
	This connection cable (2 meter length) is uniquely designed to connect the analog signals from the flow turbine to the wireless transmitter while also allowing the supply of sufficient voltage needed to power the flow block.
	Power Lead (SCK-400-02-45)
$\bigcirc$	Connect this cable (2 meter length) via M12 plug to the mating cable to supply voltage to the system. An 18 to 30Vdc supply is required, and can be provided via flying leads from the factory DC power or the included 24Vdc power supply within kit.
	Power Supply (SCSN-240)
if i	Provided as an easy solution to supply the appropriate voltage to the wireless kit system. Connect the appropriate power leads to corresponding terminals of power supply.
	Input Voltage: 90~264 VAC Output Voltage: 24Vdc

## Flying Lead Wire Diagram for Flow Kit (SCK-400-02-45)

PIN	Connection	Wire Color
1	V Supply	Brown
2	No Connection	White
3	0 V/GND	Blue
4	No Connection	Black
5	No Connection	Gray





The products listed can expose you to chemicals including Lead, which is known to the State of California to cause cancer, and to cause birth defects or other reproductive harm. For more information go to www.P65Warnings.ca.gov





Cover Color Code				
Blue	-14.5 to 230 psi (-1 to 16 bar)			
Green	0 to 1500 psi (0 to 100 bar)			
Orange	0 to 5800 psi (0 to 400 bar)			
Red	0 to 8700 psi (0 to 600 bar)			



#### Features:

- Wireless, remote readings
- Easy operation
- Hand-held digital pressure gauge
- Measure and display pressure
- Backlit display
- User-adjustable pressure units
- Min/Max memory
- Battery life indicator
- Ranges for hydraulics and pneumatics
- Scanning rate of 10ms
- Fluid temperature: -4°F to 176°F
- Certifications: FCC, IC, CE

#### **Digital pressure monitoring**

- Capture minimum/maximum pressure changes at a rate of 10 ms
- Digital readout more accurate than mechanical
- Exportable records and proof-of-work statements
- Set alarms, create/view trend graphs, create asset records

#### **Wireless operation**

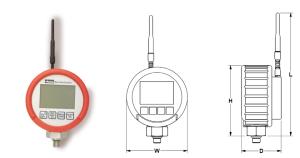
- Powered by Industrial Mobile Software
- Fast accurate readings
- No more wiring or hoses getting caught in machinery
- Line of sight is not needed to obtain measurement
- Allows users to be away from machinery while in use and under full load, reducing safety risks

#### Scalable and expandable

- Increase or decrease the total number of gauges used
- No need to reconfigure wired infrastructure
- Works with SensoNODE™ Blue Sensors via Mobile App



#### ServiceJunior CONNECT



	H					
ServiceJunior CONNECT (PD Coupler*)	ServiceJunior CONNECT (EMA3 Coupler**)	ServiceJunior CONNECT (1/4"NPT Port)	Measuring Range	Overload Pressure (psi)	Resolution (psi)	Accuracy
SCJR-0250-PD-BLE2	SCJR-0250-EMA-BLE2	SCJR-0250-4MP-BLE2	-14.5 to 230 psi (-1 to 16 bar)	460	0.1	0.5% FS
SCJR-1500-PD-BLE2	SCJR-1500-EMA-BLE2	SCJR-1500-4MP-BLE2	0 to 1500 psi (0 to 100 bar)	2,900	1	0.5% FS
SCJR-5800-PD-BLE2	SCJR-5800-EMA-BLE2	SCJR-5800-4MP-BLE2	0 to 5800 psi (0 to 400 bar)	11,600	1	0.5% FS
SCJR-8700-PD-BLE2	SCJR-8700-EMA-BLE2	SCJR-8700-4MP-BLE2	0 to 8700 psi (0 to 600 bar)	14,500	1	0.5% FS

Product Dimensions	W	D	Н	L
ServiceJunior CONNECT	3.52" [89.40mm]	2.28" [57.91mm]	4.04" [102.61mm]	7.05" [179.07mm]

Note: Products in catalog are currently only for sale in U.S., Canada, and Europe except where stated otherwise.

#### Battery life is dependent upon wireless transmission rate:

1 second rate = 100 hours of battery life 2 second rate = 200 hours of battery life

\* PD Couplers rated to 6,000 psi max

\*\* EMA3 Couplers rated to 9,000 psi max

Note: To receive ServiceJunior with calibration certificate, add K- to the beginning of the part number. (i.e. K-SCJR-1500-PD)

#### Accessories

Part Number	Description
PD240	PD Series Diagnostic Coupler
SCA-7/16-EMA-3	7/16 - 20UNF-2B female to M16X2.0 EMA3 female swivel
SCJA-1/4	7/16 - 20UNF-2B female to 1/4" NPT male adapter
PDH-19	19" PD Hose extension to be used with PD nipple
PDH-32	32" PD Hose extension to be used with PD nipple
SMA3-400	16" (400 mm) Hose assembly for EMA M16X2.0 interface
SCC-300	Storage case for three gauges and diagnostic adapters

WARNING

The products listed can expose you to chemicals including Lead, which is known to the State of California to cause cancer, and to cause birth defects or other reproductive harm. For more information go to www.P65Warnings.ca.gov





#### Features:

- Supplies continuous power to sensors.
- Used with IEC/UL 508 Class 2 power supply.
- Easy upgrade eliminates the need for battery replacement.
- Extends temperature operating range over batteries.
- FCC, IC, and CE certified when used with SensoNODE products.

Technical Data	
Part Number	SNWP2-B
Wire Length	9.8 ft [3m]
Temperature Range	-40°F-185°F
Input Power	5-36 Volts DC
Output Power	3 Volts DC
Connection	Flying lead 24 AWG Wires
Form	CR123A Battery

The products listed can expose you to chemicals including Lead, which is known to the State of California to cause cancer, and to cause birth defects or other reproductive harm. For more information go to www.P65Warnings.ca.gov



# Mobile App

Voice of the Machine Mobile App is used for diagnostics and condition monitoring for predictive maintenance. The app allows users to connect to Parker's SensoNODE<sup>™</sup> Blue wireless sensors to gather measurements for a wide range of fluid and gas applications.

Voice of the Machine Mobile App puts vital information in the palm of the user's hand. It offers immediate and historic trend information collected by SensoNODE™ Blue wireless sensors and presents it in a way that makes sense to a user's operation, providing the information needed to optimize asset performance. Data can also be easily exported and shared.

Voice of the Machine Mobile App alerts users to unplanned condition changes that may damage components and equipment. As levels rise above or fall below user-defined thresholds, users are alerted to these events, giving them an opportunity to address potential issues that could harm the system over time, helping to reduce unplanned downtime and increase productivity.



#### **Capabilities:**

- Mobile application designed for iOS and Android
- Connect and display SensoNODE Blue Sensors

#### Features:

- Intuitive design and user experience
- Auto recognition enables users to quickly add and connect multiple sensors concurrently
- Easy readability of measurements with visualized data in digital gauges and trend charts
- View immediate measurements that include current values and minimum/maximum indicators in addition to historical sensor information
- Configurable alarm thresholds with alerts when thresholds are exceeded; monitoring continues while sensors are unattended
- Customizable trend charts and dashboards
- Mapping function for pressure, 4-20mA and flexible displacement sensors that correlates raw measurements into your "specific" units
- Easily export and share data



# Voice of the Machine<sup>™</sup> Mobile App



#### Compatibility:

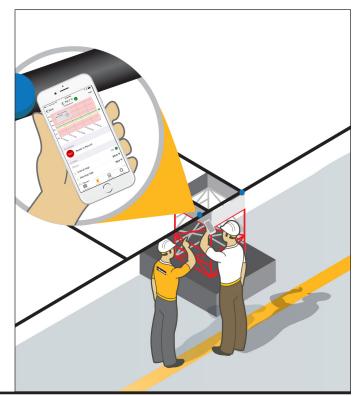
• Requires iOS 9 or newer/Android 4.4 or newer

#### Languages:

• English

#### Supported Devices:

- iPhone (4S and newer)
- iPod Touch (5th Gen and newer)
- iPad 3, 4
- iPad Air and iPad Air 2
- iPad Mini (1st Gen and newer)
- iPad Pro
- Compatible with most Bluetooth Low Energy (BLE) supported Android devices





Parker Hannifin Corporation Quick Coupling Division Minneapolis, MN parker.com/conditionmonitoring

# Sensor Inventory

● COCC Verizon	1	(*=0
SCOUT Mobile		$^+$
Parker Humidity 9404E7 Broadcasting (2s)		•••
43 %RH Humidity		
1 72.9 °F Ambient Temperature		
Parker Pressure 8C03BA Broadcasting (1s)	-	•••
O PSIG Pressure		
1 74.8 °F Ambient Temperature		
Parker Temperature 9404F9 Connected (0s)		•••
1 73.9 °F Temperature		0
Ambient Temperature		
	4	Ċ.
Dashboard SCOUT Calculate	Se	tings

One touch access to sensors that have been added to your mobile device with their latest measurements, alarm status, and sensor mode - broadcasting or connected.

# Measurement Detail



Focus on a single measurement with trend charts, digital gauge, alarm thresholds and other useful features for the operational professional.

# Sensor Setup

🐽 👓 Verizon 😤	4:15 PM	<b>≁</b> ∦ <b>■</b> D
K Back	Sensor Setup	
Parker Tempe Connected (1s)	rature 9 RETURN TO	BROADCAST
74.1 °F Temperature		
73.9 °F	ure	
Sensor Preview: Th measurement upda	is connected Bluetooth sens ites at the configured Measur	or will send rement Interval.
OPTIONS		
Name	Parker Tempera	ture 9404F9
Color		
OTHER MEASUR	EMENTS	
Ambient Tem	perature	
SENSOR		
Programmabl	le Name	Parker
Custom identifier to	ext saved on the sensor hard	ware.
	e 🖬	Ö

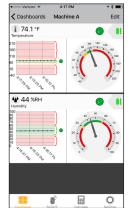
Configure sensors with individually programmed name, highlight color and modes of operation to suit different use cases.

# Alarm Settings

••oco Verizon	1 X 🔳 )
K Back Temperature	>
ALARMS	
Status	ок 🥥
🔺 Critical High	85.0 °F
🔺 Warning High	78.0 °F
Target	-
Warning Low	62.0 °F
V Critical Low	41.9 °F
Critical alarms are latching and program Percentages calculated using reading lin 1°F.	med to the sensor. hits from -40.0 °F to 230.0
HARDWARE ALARM STATUS	
Critical High	ОК
Critical Low	OK
Hardware alarms are latching and progra	immed to the sensor.
MINIMAY	
BB 📑 📔	
Dashboard SCOUT Cal	culate Settings

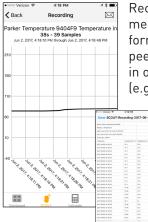
Define measurement thresholds to get notified of important changes. Critical thresholds are programmed to sensor firmware for exception monitoring between readings.

# Dashboard



Simplify monitoring activities by grouping measurements that belong together and compare the group's trends and gauges.

# Record and Export



Record and export measurements in CSV format for sharing with peers or further analyzing in other applications (e.g. Excel).



# **Continuous Remote Monitoring**



Eliminating the downtime of value-generating assets is the most productive method for increasing profit margins. This simplistic concept is the greatest challenge facing manufacturers in the age of Factory of the Future. Freeing labor resources to perform tasks which require a human touch is vital to maintain a competitive edge.

Accessing machine data through live dashboards, receiving alerts of impending failures, performing triage through historical data inspection are high-value actions made possible through cloud computing.

Communicating bi-directionally with controls network devices, customized cloud interfaces, and time series databases through a vast choice of communication protocols is how further integration and value are derived from edge computing.

Wireless communication has made collecting machine data significantly more cost effective. Without the need to run cables and conduit, budgetary resources can be allocated to data collection hardware, further increasing the intelligence of facility operations. Secure data transmission is capable via a rapid installation process which creates minimal demand on maintenance and engineering departments.

## SensoNODE Gold and Voice of the Machine Software

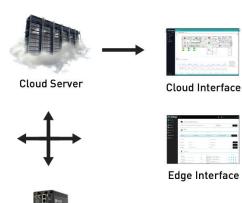




Repeater



Gateway



Edge Server





## SensoNODE<sup>™</sup> Gold Sensors and Voice of the Machine<sup>™</sup> Software

#### **Voice of the Machine Cloud**

Cloud-based software interface provides flexible organizational structure. Easy enough to visualize a single sensor. Robust enough to present unlimited customers, locations, assets, sensors, and signals in an easily digestible format.

- Customizable dashboards
- Email / SMS alerts
- Gateway statistics
- Historical graphing
- Kiosk display mode
- Live measurements
- OEM cloud instances
- Sensor battery levels
- Templating capabilities
- Wireless signal strengths

#### Voice of the Machine Edge

Gateway software which speaks numerous IoT protocols to communicate with existing in-plant infrastructure using a topic structures. Node-RED style graphical programming interface enables sophisticated data manipulation and formatting.

- 3rd party cloud connectivity
- 3rd party controller connectivity
- Easily scalable
- FTP server
- JSON configurable functions
- Marketplace for 3rd party applications
- No internet connection needed
- OPC server and client
- Parsable data strings
- Remotely accessible

## SensoNODE<sup>™</sup> Gold

Our wireless sensors talk with our (required) gateway to collate measurements and send the data to the desired location. Our gateway can receive data from any SensoNODE Gold sensor, most third-party wired sensors with a 4-20mA or a 0-24V output with the help of our transmitters, or other controls network equipment (e.g. Programable Logic Controllers (PLCs)) via TCP, RTU, or other communication protocols. Each gateway can communicate with up to 250 of our sensors wirelessly.

The wireless sensors (centered at 908MHz) communicate directly to the gateway only. The sensors are IP65 rated. They require a CR123A battery, which typically last 3-5 years, dependent on report rate and environmental conditions. Their wireless range is up to 1,000 ft (line of sight). The antenna emits a omni-directional signal, in the shape of a donut.

Repeaters may be inserted into the system to extend the range of the sensors. The repeaters can operate in parallel, but not in series with each other. Repeaters require a 120V / 60Hz power supply. Repeaters can extend the range of up to 500 sensors.

Should you not see a pressure range which satisfies your needs, do not see a port configuration which you require, or foresee a unique use-case which requires insight and experience to achieve success, please contact us. We are happy to work with your team to create custom configurations.





# **Voice of the Machine Cloud Interface**

The cloud interface is ideal for continuously remotely monitoring crucial applications for long-periods of time. The web-based console allows users to remotely retrieve data from anywhere. Dashboards with live and historical data provide insight into previously hidden processes, and staff can be alerted to impending failure events.

Wireless sensors integrated into assets collect vital measurement data and send it to the on-site gateway, which pushes the desirable data to the cloud. Users access that data by logging in through a web browser anywhere they have an internet connection. The interface allows users to monitor and collect data from multiple assets and receive alerts of predetermined deviations.

Increased awareness of processes and assets, frees users from being on-site to review data to optimize machine performance, extend service life, maintain production quality and reduce downtime.

#### **Applications:**

- Robot joints (vibration)
- Baghouse filters (differential pressure)
- Material conveyance motors (current)
- Material conveyance feeders (proximity)
- Facility ambient conditions (temperature)
- Process gasses (pressure)
- Accumulators (pressure)
- Raw material hoppers (humidity)
- Compressed air systems (various)
- Existing wired sensors (4-20mA, 0-24V)
- Fluid condition monitoring (4-20mA)
- Particle counting (4-20mA)
- Hydraulic power units (various)
- Rotational equipment (vibration)
- PLC integration (gateway)
- 55 gallon, non-metallic drums (level)
- Intermediate bulk containers (level)





# Voice of the Machine<sup>™</sup> Edge Software

### Software

East IT Gateway (18:9b:a5:10:1f:60)

# Info Certificates Network Network

Backup/Restore

111

Voice of the Machine Edge

# Voice of the Machine Edge Software

The industry's most secure Edge-level solution. Seamlessly connect to nearly all industrial devices and systems, liberating, processing, and integrating the data from the factory floor into Cloud or on-premise, enterprise systems.

#### Overview

The Edge interface is designed to work seamlessly with a web browser-based user interface. Data is ingested from virtually any industrial asset. The software allows you to run various applications utilizing your data at the Edge, or send it securely to the Cloud for seamless enterprise integration.

#### **3rd Party Cloud Integration**

Send your processed and filtered data to the cloud interface or other 3rd party Cloud connectors to enable end-to-end solution creation

#### **User Defined Workflow**

An extensive graphical user interface and flow-based configurations make solution building simplistic. Customize workflows to process and configure data flows internally or push data to external systems.

#### Data Flow

Integrate Operational Technologies (OT) with Information Technologies (IT) by sharing data throughout your organization. Data can be analyzed at the Edge, pushed to the Cloud, into data lakes, or integrated into most enterprise applications to meet numerous business needs.

#### Connectivity

Hundreds of pre-loaded drivers and protocols can connect to any modern (or legacy) data source. Automatic discovery of devices with no coding required.

#### **Common Protocols:**

- Ethernet/IP
- Modbus RTU/TCP
- OPCUA
- RS 232/485

#### **Common Drivers:**

- ABB
- Allen-Bradley
- Backnet
- Beckhoff
- Cutler-Hammer
- Danfoss
- Delta
- Emerson
- Ethernet
- GE
- Koyo
- LS
- Mitsubishi
- Modbus
- Omron
- OPCUA
- Opto22
- Panasonic
- Schneider
- Sick
- Siemens
- Yaskawa
- Yokogawa

# SensoNODE<sup>™</sup> Gold

## Pressure



#### Features:

- Available in a variety of pressure ranges from -14.5 psi to 8700 psi.
- User-definable measurement units (psi/bar) for convenient and familiar data readings.
- Port options: Male NPT or SAE thread and EMA or PD quick couplers for fast and easy connecting.
- Corrosion resistant materials for challenging environments.
- Sensor also provides ambient temperature values.
- Configurable measurement and broadcast intervals\*. Refer to Voice of the Machine Cloud for more information about capabilities and modalities.

Sensor Technical Data							
Housing Material	Polycarbonate	Polycarbonate	Polycarbonate	Polycarbonate	Polycarbonate	Polycarbonate	Polycarbonate
Port	<sup>1/4"</sup> Male NPT	<sup>1/4"</sup> Male NPT	<sup>1/4"</sup> Male NPT	-4 SAE	-4 SAE	-4 SAE	-4 SAE
Wetted Parts Material	17-4 Stainless	17-4 Stainless	17-4 Stainless	17-4 Stainless and Nitrile	17-4 Stainless and Nitrile	17-4 Stainless and Nitrile	17-4 Stainless and Nitrile
Measurement Range (pressure)	-14.5 to 14.5 psi [-1 to 1 bar]	0-150 psi [10 bar]	0-232 psi [16 bar]	0-1500 psi [100 bar]	0-3625 psi [250 bar]	0-5800 psi [400 bar]	0-8700 psi [600 bar]
Max. Overload Pressure	29 psi	225 psi	350 psi	2250 psi	5440 psi	8700 psi	13,050 psi
Burst Pressure	Зx	4x	4x	4x	4x	4x	4x
Accuracy (at 77°F/ 25°C)	1.5%	1.5%	1.5%	1.5%	1.5%	1.5%	1.5%
Resolution	.01 psi	.1 psi	.1 psi	1 psi	1 psi	1 psi	1 psi
Response Time (min)	1 sec	1 sec	1 sec	1 sec	1 sec	1 sec	1 sec
Ambient Temperature (battery limited)**	-4°F to 158°F [-20°C to 70°C]	-4°F to 158°F [-20°C to 70°C]	-4°F to 158°F [-20°C to 70°C]	-4°F to 158°F [-20°C to 70°C]	-4°F to 158°F [-20°C to 70°C]	-4°F to 158°F [-20°C to 70°C]	-4°F to 158°F [-20°C to 70°C]
Fluid Media Temperature Range	-40°F to 185°F [-40°C to 85°C]	-40°F to 185°F [-40°C to 85°C]	-40°F to 185°F [-40°C to 85°C]	-40°F to 185°F [-40°C to 85°C]	-40°F to 185°F [-40°C to 85°C]	-40°F to 185°F [-40°C to 85°C]	-40°F to 185°F [-40°C to 85°C]
Full Range Life Cycles	> 1 million	> 1 million	> 1 million	> 1 million	> 1 million	> 1 million	> 1 million
Certifications	FCC, IC, CE	FCC, IC, CE	FCC, IC, CE	FCC, IC, CE	FCC, IC, CE	FCC, IC, CE	FCC, IC, CE
Battery (Panasonic is recommended brand)	CR123A	CR123A	CR123A	CR123A	CR123A	CR123A	CR123A
IP Rating	IP65	IP65	IP65	IP65	IP65	IP65	IP65

Note: Consult QCD for other port options, pressure ratings, and port seal materials.

\*Consult Subscription Agreement and Order Form or Parker QCD for any changes regarding data rates.

\*\*Ambient temperature range can be broadened by installing Wired Power Adapter (SNWP2-2)

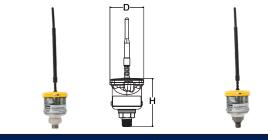


# SensoNODE<sup>™</sup>Gold

Pressure



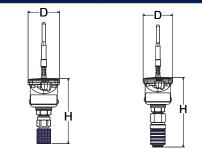
**Pressure Sensors** 





Part Number	Pressure Rating psi [bar]	Port	D	Н
SNPT2-1-2-4MP	-14.5 to 14.5 [-1 to1]	<sup>1/4"</sup> Male NPTF	ø1.88" [48mm]	2.66" [68mm]
SNPT2-10-2-4MP	0-150 [10]	<sup>1/4"</sup> Male NPTF	ø1.88" [48mm]	2.66" [68mm]
SNPT2-16-2-4MP	0-232 [16]	1/4" Male NPTF	ø1.88" [48mm]	2.66" [68mm]
SNPT2-100-2-4M0	0-1500 [100]	-4 SAE	ø1.88" [48mm]	2.72" [69mm]
SNPT2-250-2-4M0	0-3625 [250]	-4 SAE	ø1.88" [48mm]	2.72" [69mm]
SNPT2-400-2-4M0	0-5800 [400]	-4 SAE	ø1.88" [48mm]	2.72" [69mm]
SNPT2-600-2-4M0	0-8700 [600]	-4 SAE	ø1.88" [48mm]	2.72" [69mm]

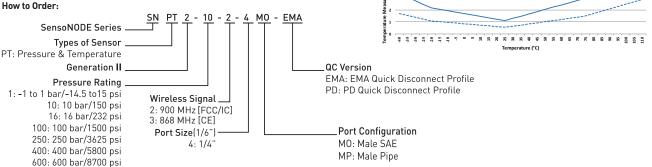
#### **Quick Couplers**



Part Number	Pressure Rating psi [bar]	Port	D	Н
SNPT2-100-2-4MO-EMA	0-1500 [100]	EMA	ø1.88" [48mm]	4.00" [101mm]
SNPT2-250-2-4M0-EMA	0-3625 [250]	EMA	ø1.88" [48mm]	4.00" [101mm]
SNPT2-400-2-4M0-EMA	0-5800 [400]	EMA	ø1.88" [48mm]	4.00" [101mm]
SNPT2-600-2-4MO-EMA	0-8700 [600]	EMA	ø1.88" [48mm]	4.00" [101mm]
SNPT2-100-2-4M0-PD	0-1500 [100]	PD	ø1.88" [48mm]	4.40" [112mm]
SNPT2-250-2-4M0-PD	0-3625 [250]	PD	ø1.88" [48mm]	4.40" [112mm]
SNPT2-400-2-4M0-PD	0-5800 [400]	PD	ø1.88" [48mm]	4.40" [112mm]

Note: Products in catalog are currently only for sale in U.S., Canada, and Europe except where stated otherwise.

#### How to Order:





The products listed can expose you to chemicals including Lead, which is known to the State of California to cause cancer, and to cause birth defects or other reproductive harm. For more information go to www.P65Warnings.ca.gov

ŝ



33

Max T. Error (\*C) ---- Typ T. Error (\*C)

# SensoNODE<sup>™</sup>Gold

## Temperature



#### Features:

- User-definable measurement units (F°/C°) for convenient and familiar data readings.
- Port Options: Male NPTF and SAE
- Corrosion-resistant materials for challenging environments.
- Configurable measurement and broadcast intervals\*. Refer to Voice of the Machine Cloud for more information about capabilities and modalities.
- Available in unique foot design for quick attachment to pipe or hard tubing.

Sensor Technical Data					
Housing Material	Polycarbonate	Polycarbonate	Polycarbonate	Polycarbonate	Polycarbonate
Port	1/4" Male NPTF	-4 SAE	1/4" Male NPTF	-4 SAE	Foot
Wetted Parts Material	17-4 Stainless	17-4 Stainless and Nitrile	17-4 Stainless	17-4 Stainless and Nitrile	Stainless
Measurement Range (Fluid Temperature)	-40°F to 230°F [-40°C to 110°C]	-40°F to 257°F [-40°C to 125°C]			
Working Pressure	0-10k psi [0-700 bar]	0-9k psi [0-630 bar]	0-1500 psi [0-100 bar]	0-1500 psi [0-100 bar]	N/A
Max. Overload Pressure	Зx	Зx	2x	2x	N/A
Burst Pressure	4x	4x	Зx	Зx	N/A
Accuracy (at 77°F/ 25°C)	±3.0%	±3.0%	±3.0%	±3.0%	±5.0%
Resolution (from 14°F to 120°F)[-10°C to 44.8°C]	1°F [.56°C]	1°F [.56°C]	1°F [.56°C]	1°F [.56°C]	2°F [1.12°C]
Response Time (minimum)	1 sec				
Ambient Temperature (battery limited**	-4°F to 158°F [-20°C to 70°C]				
Full Range Life Cycles	> 1 million				
Certifications	FCC, IC, CE				
Battery (Panasonic is recommended brand)	CR123A	CR123A	CR123A	CR123A	CR2450
IP Rating	IP65	IP65	IP65	IP65	IP65

Note: Consult QCD for other port options, pressure ratings, and port seal materials.

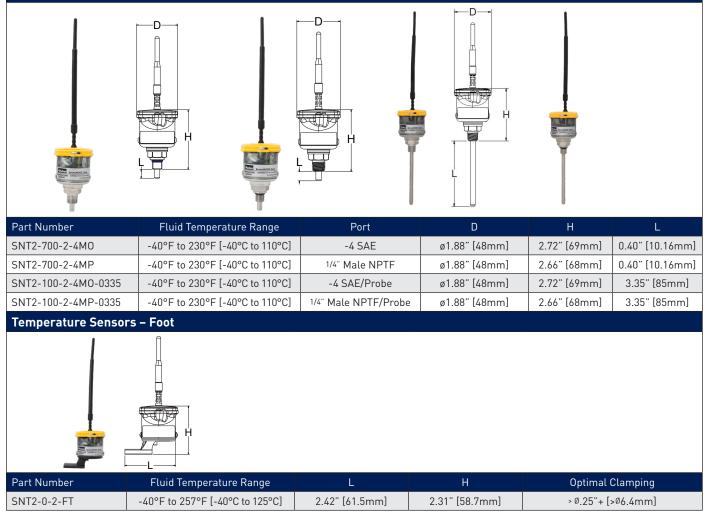
\*Consult Subscription Agreement and Order Form or Parker QCD for any changes regarding data rates.

\*\*Ambient temperature range can be broadened by installing Wired Power Adapter (SNWP2-2)

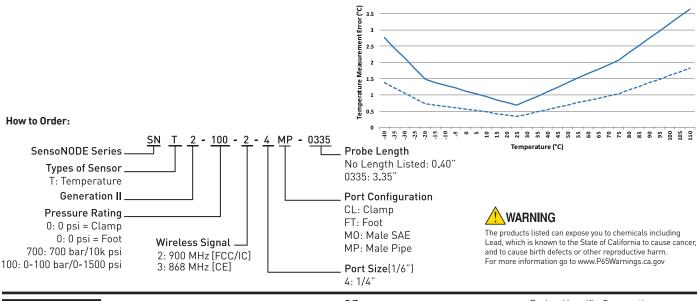




**Temperature Sensors – Ported** 



Note: Products in catalog are currently only for sale in U.S., Canada, and Europe except where stated otherwise.





Max T. Error (°C)

Temperature Accuracy

## Humidity



#### Features:

- 0-100% relative humidity.
- Ideal for ambient condition and inert compressed gas monitoring applications.
- NPTF port to make plumbing and connecting easier and faster.
- Optimal mounting orientation is vertical with port facing down to prevent moisture collection.
- Sensor also provides temperature values.
- Configurable measurement and broadcast intervals\*. Refer to the Voice of the Machine Cloud for more information about capabilities and modalities.

Sensor Technical Data				
Housing Material	Polycarbonate			
Port	1/4" Male NPTF			
Wetted Parts Material	Brass, Nitrile, Urethane, and GORE-TEX®			
Measurement Range (Humidity)	0-100% RH			
Working Pressure	0-150 psi [10 bar]			
Max. Overload Pressure	150 psi Max [10 bar]			
Burst Pressure	4x			
Accuracy (77°F/25°C, 20% RH to 80% RH, at ambient pressure)	±5% RH Max			
Resolution (at 77°F/25°C)	0.1% RH			
Response Time (from 33% to 75% RH)	10 secs			
Ambient Temperature (battery limited)**	-4°F to 158°F [-20°C to 70°C]			
Temperature Accuracy (from 14°F to 185°F [-10°C to 85°C])	±1.0°F [±0.5°C]			
Full Range Life Cycles	> 1 million			
Certifications	FCC, IC, CE			
Battery (Panasonic is recommended brand)	CR123A			
IP Rating	IP65			

\*Consult Subscription Agreement and Order Form or Parker QCD for any changes regarding data rates.



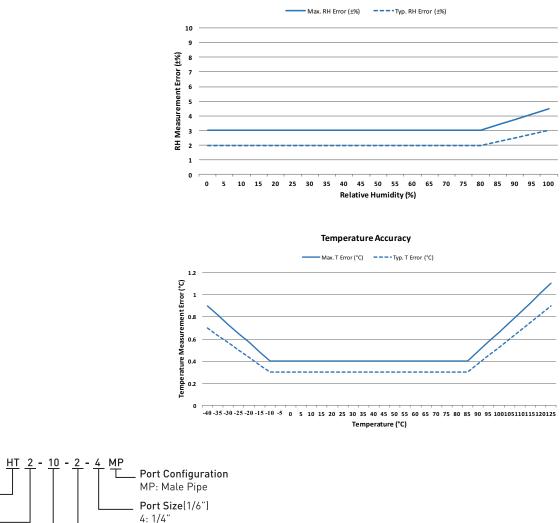


## Humidity



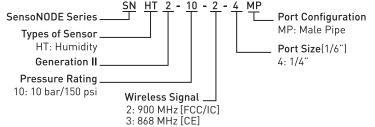
Humidity Sensors				
Part Number	RH Range	Port	D	Н
SNHT2-10-2-4MP	0-100%	<sup>1/4"</sup> Male NPTF	ø1.88" [48mm]	2.66" [68mm]

Note: Products in catalog are currently only for sale in U.S., Canada, and Europe except where stated otherwise.



**RH Accuracy** 

How to Order:







## SensoNODE<sup>™</sup> Gold

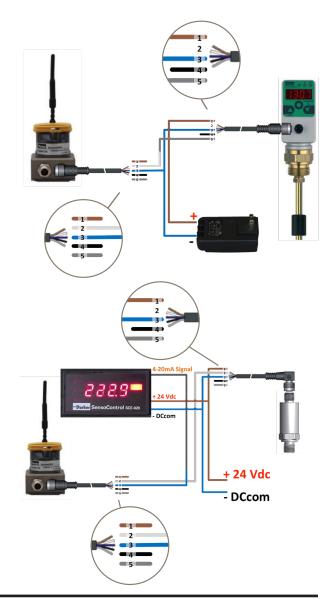
## Analog Connector



Transmitter Technical Data		
Base Material	Aluminum	
Housing Material	Polycarbonate	
Accuracy	0.5% (additive to source)	
Resolution	0.1%	
Temperature Range with Wired Power	-40°F-185°F	
Temperature Range with Battery	-4°F-158°F	
Full Range Life Cycles	> 1 million	
Certifications	FCC, IC, CE	
Battery (Panasonic is recommended brand)	CR123A	
IP Rating	IP65	

#### Features:

- Connects inline with any 4-20mA Sensor
- Integrates hard wired sensors into wireless Voice of the Machine Software
- Does not require reprogramming of existing control system
- Definable mapping feature in Cloud to present 4-20mA signal in user defined units
- Magnetic base for tool free mounting
- Threaded stud port provides alternative mounting options where magnetic base is not suitable
- Requires connection cable SCK-400-xx-xx in conjunction with transmitter and 4-20mA Sensor





4-20mA Transmitter (Batt	ery Powered)			
Part Number	Base Mounting Thread	D	Н	L
SN322-2	1/4-28 UNF x0.45" [11mm]	2.11" [54mm]	2.67" [68mm]	2.41" [61mm]







Transmitter Technical Data				
Material	Polyamide Thermoplastic			
Cable Length	6'			
Accuracy	±1% (additive to source)			
Resolution	0.03%			
Minimum Supply Voltage	10V			
Maximum Inputs	20mA (@ 15V)			
Temperature Range	-40°F to 185°F			
Certifications	FCC & IC			

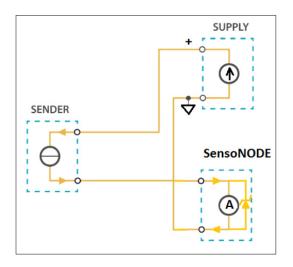
#### Features:

- Connects inline with any 4-20mA Sensor
- Integrates hard wired sensors into wireless Voice of the Machine Software
- Does not require reprogramming of existing control system
- Definable mapping feature in Cloud to present analog signal in user defined units
- Powered by current loop eliminating need for battery
- Robust overmolded construction

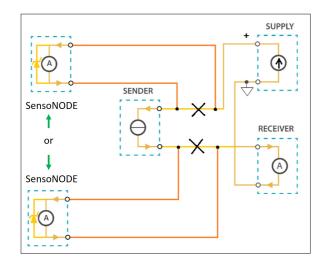
Loop Analog Connector					
Part Number	W	D	Н	L	
SN422-2	2.75" [70mm]	1.81" [46mm]	.53" [13mm]	3.12" [79mm]	



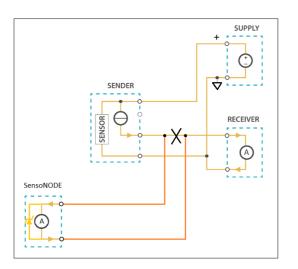
## SensoNODE Only Configuration



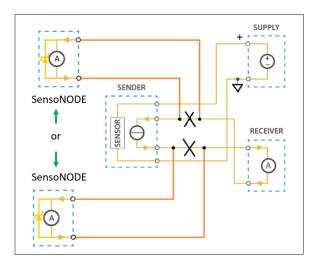
#### 2 Wire Configuration



#### **3 Wire Configuration**



#### 4 Wire Configuration





## SensoNODE<sup>™</sup>Gold




Technical Data	
Base Material	Aluminum
Housing Material	Polycarbonate
Analog Voltage Range	0-10VDC; 0-24VDC
Digital Voltage Range	0-2VDC = 0; +8VDC = 1
Accuracy	±2.0% for 0-10VDC (additive to source) ±3.0% for 0-24VDC (additive to source)
Resolution	0.03%
Max rated input voltage	32V (24VDC input, digital input) 16V (10VDC input)
Temperature Range with Wired Power	-40°F to 185°F
Temperature Range with Battery	-4°F to 158°F
Certifications	FCC & IC
Battery (Panasonic is recommended brand)	CR123A
IP Rating	IP65

## Voltage Connector

#### Features:


- Connects inline with common Voltage Sensors
- Dual channels offer connection with two Voltage Sensors
- Integrates hard wired sensors into wireless Voice of the Machine Edge software only
- Does not require reprogramming of existing control system
- Magnetic base for tool free mounting
- Threaded stud port provides alternative mounting options where magnetic base is not suitable
- Requires connection cable SCK-400-xx-xx in conjunction with transmitter and Voltage Sensor





## SensoNODE<sup>™</sup> Gold

## Voltage Connector



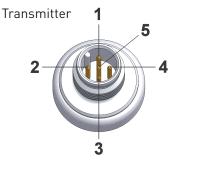
## **Pin Assignment**

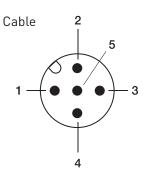
PIN	Connection	Wire Color
1	No Connection	Brown
2	Digital Input	White
3	0V/GND	Blue
4	10V Input	Black
5	24V Input	Gray

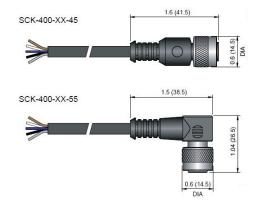
Technical Note: Only one voltage and one digital signal can be used concurrently per channel

## M12 Connection Cable

Part Number	Cable Length	Plug-in Connector	
SCK-400-02-45	SCK-400-02-45 6.5 ft [2m]		
SCK-400-02-55	6.5 ft [2m]	M12 socket, 90°	
SCK-400-05-45	16 ft [5m]	M12 socket, straight	
SCK-400-05-55	16 ft [5m]	M12 socket, 90°	
SCK-400-10-45	32.5 ft [10m]	M12 socket, straight	
SCK-400-10-55	32.5 ft [10m]	M12 socket, 90°	







## 



## Current



#### Features:

- Fast installation over a variety of power lead diameters.
- Easy installation with 1/2" conduit threaded nipple mount.
- Standard CT opening width is 1.25" for 50A through 600A service.
- Other CT sizes available upon request.
- Configurable measurement and broadcast intervals\*. Refer to the Voice of the Machine Cloud for more information about capabilities and modalities.

Sensor Technical Data				
Base Material	Aluminum			
Housing Material	Polycarbonate			
Port	1/2-14 NPSM Thread			
Measurement Range (Amperes)	50-600			
Accuracy	5% (Full Span)			
Resolution	0.1% (Full Span)			
Ambient Temperature (battery limited)**	-4°F to 158°F [-20°C to 70°C]			
Full Range Life Cycles	> 1 million			
Certifications	FCC, IC, CE			
Battery (Panasonic is recommended brand)	CR123A			
IP Rating	IP65			

\*Consult Subscription Agreement and Order Form or Parker QCD for any changes regarding data rates. \*\*Ambient temperature range can be broadened by installing Wired Power Adapter (SNWP2-2)



## Current



.44" [11mm]

.44" [11mm]

.44" [11mm]

Current						
Part Number	Measurement Range	Port	D	Н	W	L
SNC2-050-2	10-50 Amps	1/2-14 NPSM	2.11" [54mm]	2.67" [68mm]	1.86" [47mm]	.44" [11mm]
SNC2-100-2	20-100 Amps	1/2-14 NPSM	2.11" [54mm]	2.67" [68mm]	1.86" [47mm]	.44" [11mm]
SNC2-200-2	40-200 Amps	1/2-14 NPSM	2.11" [54mm]	2.67" [68mm]	1.86" [47mm]	.44" [11mm]

2.11" [54mm]

2.11" [54mm]

2.11" [54mm]

2.67" [68mm]

2.67" [68mm]

2.67" [68mm]

1.86" [47mm]

1.86" [47mm]

1.86" [47mm]

Note: Products in catalog are currently only for sale in U.S., Canada, and Europe except where stated otherwise.

1/2-14 NPSM

1/2-14 NPSM

1/2-14 NPSM

60-300 Amps

80-400 Amps

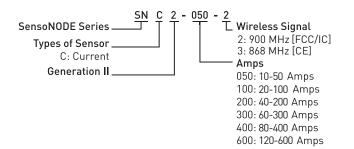
120-600 Amps

How to Order:

SNC2-300-2

SNC2-400-2

SNC2-600-2



WARNING



## Vibration Sensor



Sensor Technical Data	
Housing Material	Polycarbonate
Base Material	Aluminum
Mounting Options	Magnet, 1/4-28 stud, Epoxy
Certifications	FCC, IC, CE
Battery (Panasonic is recommended brand)	CR123A
IP Rating	IP65

Acceleration Technical Data	
Acceleration Range	+/-2,+/-4, +/-8, +/-16 g absolute [configurable]
Frequency Range	1 Hz to 3200hz
Sampling Frequency	6.4 KHz
Measurement Output	Peak & RMS acceleration over frequency range; Temperature
Measurement Axes	X,Y, Z
Resolution (Peak)	+/- 2 g range = 1 mg, +/-4 g range = 2mg, +/-8 g range = 4mg, +/-16 g range = 8mg
Temperature Sensor	-40 to +85 C
Samples Per Acquisition	800 samples
Filter Specs	DC offset removal

Velocity Technical Data	
Velocity Range	0 - 327 mm/sec
Frequency Range	7.5 Hz to 3200 Hz
Sampling Frequency	6.4 KHz
Measurement Output	Peak & RMS velocity over frequency range; Temperature
Measurement Axes	X, Y, Z
Resolution	0.01 mm/sec
Temperature Sensor	-40 to +85 C
Samples Per Acquisition	2200 samples
Filter Specs	7th order butterworth digital high pass filter, 60 dB down at 3 Hz, 3 db down at 7.5 Hz.

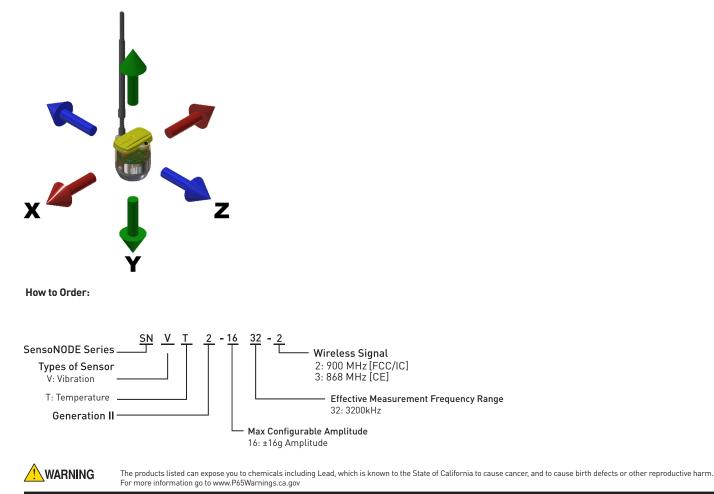
# --Parker

- Configurable acceleration amplitude
- +/- 2g, 4g, 8g or 16g
- 6.4 Khz sampling frequency
- 3 axis measurement
- RMS & Peak acceleration or velocity
- Temperature



Transmitter			
Part Number	Base Mounting Thread	D	Н
SNVT2-1632-2	1/4-28 UNF	1.88" [48mm]	2.05" [52mm]

#### **Measurement Axes**





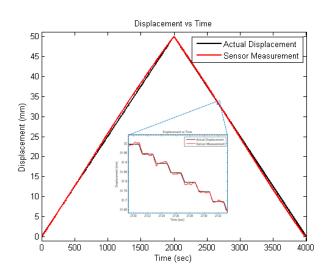


#### Features:

- Magnetic base for tool free mounting.
- Threaded stud port provides alternative mounting option where magnetic base is not suitable.
- Soft, thin and conformable sensors.
- Reliable accurate measurements while being strained up to 100% for millions of cycles.
- Resilient silicone rubber that can withstand harsh environments.

Sensor Technical Data		
Active Area Dimensions	50mm x 14mm	100mm x 14mm
Maximum Extension	100mm	200mm
Resolution	±0.1% strain FS (±50µm)	±0.1% strain FS (±100µm)
Sensitivity	0.026% strain FS (13µm)	0.026% strain FS (26µm)
Linearity	±1% FS	±1% FS
Hysteresis	±1% FS	±1% FS
Stiffness	0.15 N/mm	0.15 N/mm
Measurement Outputs	Percent strain in 100ths of a percent of length of active area; temperature in °C or °F	Percent strain in 100ths of a percent of length of active area; temperature in °C or °F
Sampling Rate	1Hz for standard configuration	1Hz for standard configuration
Ambient Temperatures	-40°F to +185°F, [-40°C to +85°C]	-40°F to +185°F, [-40°C to +85°C]
Full Range Life Cycles	> 5 million	> 5 million
IP Rating	IP67	IP67

Transmitter Technical Data	
Base Material	Aluminum
Housing Material	Polycarbonate
Temperature Range with Wired Power	-40°F-185°F
Temperature Range with Battery	-4°F-158°F
Certifications	FCC, IC, CE
Battery (Panasonic is recommended brand)	CR123A
IP Rating	IP65



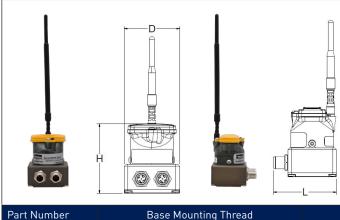
## SensoNODE<sup>™</sup> Gold





Sensors			
(1.209) (500) [33mm] [25.4mm]		(LENGTH ± .020)	(502) (12.75mm) A
Part Number	Sensor Length (L)	Sensor Width (W)	Cable Length
EAPS-50HD	1.97" [50mm]	0.67" [17mm]	18" [457.2mm]
EAPS-100HD	3.94" [100mm]	0.67" [17mm]	18" [457.2mm]

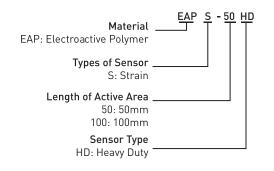
#### Transmitter



Part Number	Base Mounting Thread	D	Н	L
SNES2-2	1/4-28 UNF x 0.45" [11mm]	2.11" [54mm]	2.67" [68mm]	2.41" [61mm]

Note: Products in catalog are currently only for sale in U.S., Canada, and Europe except where stated otherwise.

#### How to Order:





The products listed can expose you to chemicals including Lead, which is known to the State of California to cause cancer, and to cause birth defects or other reproductive harm. For more information go to www.P65Warnings.ca.gov



Parker Hannifin Corporation Quick Coupling Division Minneapolis, MN parker.com/conditionmonitoring



#### Features:

- Enables remote wireless monitoring of material levels within non-metallic 55gal drums
- Integrates seamlessly with Voice of the Machine software
- Non-invasive measurement technology
- Recommended for indoor use only
- Replaceable sensor allows reuse of transmitter if damage or barrel exchange occurs

Sensor Technical Data			
		Water (1 cSt)	Chemical A (> 15 cSt)
Range	Height of sensor active area [inches (mm)]	26 (660)	26 (660)
Sensor Output	Percent of height (%)	0 to 100	0 to 100
Resolution	[inches (mm)]	nches (mm)] 0.65 (17) 1.3 (33)	
Accuracy*	See Accuracy chart below	±1.5% for 50 to 100% range ±2.5% for 0 to 50% range	±2.5% for 50 to 100% range ±5% for 0 to 50% range
Linearity	See Linearity chart below	2%	5%
Hysteresis	1% 2%		
Application Temperature	+40 to +120°F		
Sample Rate	1 sample/min (default settings)		

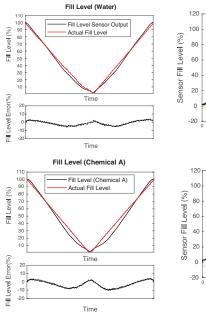
Transmitter Technical Data	
Base Material	Brass and Steel
Housing Material	Polycarbonate
Ambient temperature (battery limited)	-4 to +158°F
Radio Certifications	FCC & IC
Battery [Panasonic is recommended]	CR123A
IP Rating (Transmitter Only)	IP65

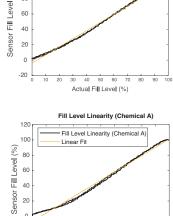
#### Important Technical Notes:

All data derived from testing that utilized non-metallic 55 gal barrels calibrated at Full. \*Factors that may affect accuracy and linearity of measurements:

-Viscosity and consumption rate of substance

-Environmental factors such as EMI and physical contact of chemicals or equipment





Actual Fill Level (%)

Fill Level Linearity (Water)

Fill Level

Linear Fit

Parker Hannifin Corporation Quick Coupling Division Minneapolis, MN parker.com/conditionmonitoring

10 20 30 40 50 60 70 80 90 100

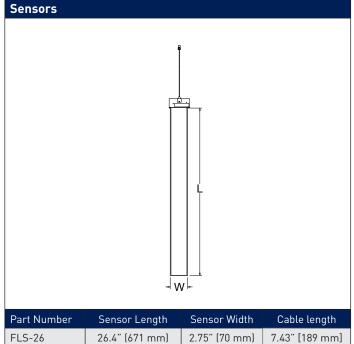


## SensoNODE<sup>™</sup> Gold

## Fill Level Sensor









Note: Products in catalog are currently only for sale in U.S., Canada, and Europe except where stated otherwise.





## SensoNODE<sup>™</sup>Gold

## Level Wireless Kit



#### Features:

- Enables remote wireless monitoring of fluid level
- Integrates seamlessly with Voice of the Machine software
- Eliminates necessity for communication cabling
- High visibility level display
- No surge pipe necessary
- Two switching outputs for independent process control

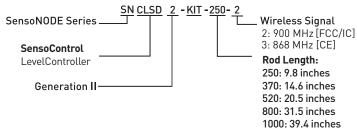
Kit Technical Data <sup>1</sup>					
SNCLSD2-KIT-	250	370	520	800	1000
Sensor length measurement range [inches (mm)]	9.8 (250)	14.6 (370)	20.5 (520)	31.5 (800)	39.4 (1000)
Active range [inches (mm)]	1.6 to 8.3 (40 to 210)	1.6 to 13 (40 to 330)	1.6 to 18.9 (40 to 480)	1.6 to 30 (40 to 760)	1.6 to 37.8 (40 to 960)
Increment size [inches (mm)]	0.2 (5)	0.2 (5)	0.2 (5)	0.4 (10)	0.4(10)
Lowest reset point RSP [inches (mm]]	1.6 (40)	1.6 (40)	1.6 (40)	1.6 (40)	1.6 (40)
Largest switching value SP [inches (mm]]	8.3 (210)	13 (330)	18.9 (480)	30 (760)	37.8 (960)

Level Controller Technical Data <sup>1</sup>		
Input Parameters		
Measuring Component	Resistance reed chain with float	
Connector thread	G3/4 BSPP; nickel-plated brass: ED soft seal NBR <sup>2</sup>	
Wetted Parts	Brass; nickel-plated brass, NBR <sup>2</sup>	
Fluid temperature range	-4 to 185°F	
Media compatibility	Water; lubricating oil; hydraulic oil	
Output Values		
Switching point accuracy	±1% FS at 77°F	
Controller Display accuracy	±1% FS ±1 digit at 77°F	
Response speed	≼700 ms	
Controller resolution	0.3 inches	
Float		
Material	NBR	
Dimensions	Ø 0.7 inches, length 1.4 inches	
Level Rod		
Material	Stainless Steel	
Dimensions	Ø 0.3 inches	
Operating pressure	14.5 psi	

Transmitter Technical Data <sup>3</sup>		
Base Material	Aluminum	
Housing Material	Polycarbonate	
Accuracy	0.5% (additive to source)	
Resolution	0.1%	
Ambient temperature (battery limited)	-4 to +158°F	
Radio Certifications	FCC, IC, CE	
Battery [Panasonic is recommended]	CR123A	
IP Rating (Transmitter only)	IP65	

<sup>1</sup>Consult Parker Catalog 4083 for additional flow block details & data <sup>2</sup>Different sealing material (FKM, EPDM, etc) upon request <sup>3</sup>Consult Analog Transmitter portion of Parker Catalog 3864 for additional details

#### How to Order:



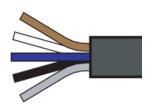




Technical Data	
	Analog Transmitter (SN322-x) The transmitter wirelessly communicates the analog signal output from the controller to the gateway receiver for monitoring the fluid level of common tanks.
	Level Controller (SCLSD-xxx-10-05) The LevelController combines the functions of a level switch, a level sensor and a level display. The LevelController is ideal for the monitoring of fluid level con- tents. The parameters are set using the keys or over a programming module.
	Mating Cable (SCK-WH-02-45-02) This connection cable (2 meter length) is uniquely designed to connect the analog signals from the controller to the wireless transmitter and switching outputs while also allowing the supply of sufficient voltage needed to power the controller.
	Power Lead (SCK-400-02-45) Connect this cable (2 meter length) via M12 plug to the mating cable to supply voltage to the system. A 15 to 30Vdc supply is required, and can be provided via flying leads from the factory DC power or the included 24Vdc power supply included within kit.
	Power Supply (SCSN-240) Provided as an easy solution to supply the appropriate voltage to the wireless kit system. Connect the appropriate Power Leads to corresponding terminals of power supply. Input Voltage: 90~264 VAC Output Voltage: 24Vdc

## Flying Lead Wire Diagram for Level Kit (SCK-400-02-45)

PIN	Connection	Wire Color	
1	V Supply	Brown	
2	S2 out	White	
3	0 V/GND	Blue	
4	S1 out	Black	
5	No Connection	Gray	







## SensoNODE<sup>™</sup>Gold

## Flow Wireless Kit



#### Features:

- Enables remote wireless monitoring of hydraulic flow
- Integrates seamlessly with Voice of the Machine software
- Eliminates necessity for communication cabling
- Turbine based measurement
- Measurement range 4 to 210 gpm
- Low flow resistance
- Capable of reverse flow measurement

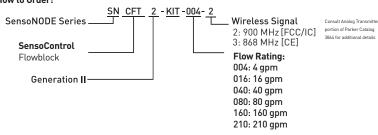
Kit Technical Data <sup>1</sup>						
SNCFT2-KIT-	004	016	040	080	160	210
Flow measuring range Qn [gpm (l/min)]	0.25 to 4 (1 to 15)	0.8 to 16 (3 to 60)	1.3 to 40 [5 to 150]	2 to 80 (8 to 300)	4 to 160 (15 to 600)	5 to 210 (20 to 800)
Accuracy (±%) FS/IR @ 21cSt.	±1%FS	±1%IR	±1%IR	±1%IR	±1%IR	±1%IR
Operating Pressure Pn [psi (bar)]	5000 (350)	5000 (350)	5000 (350)	5000 (350)	4200 (290)	5800 (400)
Ports (A-B)	3/4"-16UN #8 SAE ORB	1-1/16"-12UN #12 SAE ORB	1-1/16"-UN #12 SAE ORB	1-5/16"-12UN #16 SAE ORB	1-5/8"-12UN #20 SAE ORB	1-7/8"-12UN #24 SAE ORB
Pressure Drop ΔP [psi (bar)] @ (FS)	21 (1.5)	21 (1.5)	21 (1.5)	58 (4)	58 (4)	72 (5)
Weight [lbs (g)]	1.5 (700)	3.5 (1600)	3.5 (1600)	3.7 (1700)	6 (2700)	11 (5000)

Flow Turbine Technical Data <sup>1</sup>				
Accuracy				
Response time	50 ms			
Thermal drift	±0.05 % FS/°C			
Repeat accuracy	±0.5 % FS			
Resistance to pressure				
Qmax (gpm)	Qn × 1.1			
Overload pressure Pmax	Pn × 1.2			
Material				
Flow Turbine Housing	Aluminum			
Seal	FKM			
Wetted Path	Aluminum, steel, FKM			
Ambient Conditions				
Ambient temperature	+50 to +122°F			
Storage temperature	-4 to +176°F			
Tmax Fluid	-4 to +176°F			
Filtration	25 μm (10 μm for SNCFT2-004)			
Viscosity	15 to 100 cSt.			
Protection Class	IP66			

Transmitter Technical Data <sup>2</sup>				
Base Material	Aluminum			
Housing Material	Polycarbonate			
Accuracy	0.5% (additive to source)			
Resolution	0.1%			
Ambient temperature (battery limited)	-4 to +158°F			
Radio Certifications	FCC, IC, CE			
Battery [Panasonic is recommended]	CR123A			
IP Rating (Transmitter only)	IP65			

<sup>1</sup>Consult Parker Catalog 4083 for additional flow block details & data <sup>2</sup>Consult Analog Transmitter portion of Parker Catalog 3864 for additional details










Technical Data	
	Analog Transmitter (SN322-x) The transmitter wirelessly communicates the analog signal output from the flow turbine to the gateway receiver for monitoring the condition of common hydraulic systems.
	Flow Turbine (SCFT-xxx-02-02-UNF)
	The turbine wheel is driven by the oil flow. The generated frequencies are processed through the digital electronics and influences from the disturbing flow effects are compensated for. Because of the low flow resistance Q <sub>R</sub> , the hydraulic circuit operates with very low losses.
	Reverse operation is also possible because the special vane (winged) design – so the turbine can be operated in both directions.
	The turbine casing also includes two plugged 7/16-20UN SAE ORB ports to add additional wireless pressure or temperature sensors directly in the oil flow. Please contact division for more detail.
	Mating Cable (SCK-WH-02-45-01)
	This connection cable (2 meter length) is uniquely designed to connect the analog signals from the flow turbine to the wireless transmitter while also allowing the supply of sufficient voltage needed to power the flow block.
	Power Lead (SCK-400-02-45)
$\bigcirc$	Connect this cable (2 meter length) via M12 plug to the mating cable to supply voltage to the system. An 18 to 30Vdc supply is required, and can be provided via flying leads from the factory DC power or the included 24Vdc power supply within kit.
	Power Supply (SCSN-240)
ij ij ← CUINC The State State State State State State State State State State State State Sta	Provided as an easy solution to supply the appropriate voltage to the wireless kit system. Connect the appropriate power leads to corresponding terminals of power supply.
	Input Voltage: 90~264 VAC Output Voltage: 24Vdc

## Flying Lead Wire Diagram for Flow Kit (SCK-400-02-45)

PIN	Connection	Wire Color	
1	V Supply	Brown	
2	No Connection	White	
3	0 V/GND	Blue	
4	No Connection	Black	
5	No Connection Gray		







## SensoNODE<sup>™</sup>Gold

## Gateway System



Part Number	Communication	Connectors	Compliance
SN-CS-5	LTE (AT&T), Ethernet, WiFi	RS232, RS485, GPIO, CAN, USB, LAN	FCC, IC, PTCRB
SN-CS-6	LTE (VZW), Ethernet, WiFi	RS232, RS485, GPIO, CAN, USB, LAN	FCC, IC, PTCRB

Specifications	Description	
System		
Processor	Intel® ATOM™, E3815/1.46GHz, Single-core processor	
On Board RAM	DDR3L 2GB	
SSD Internal	Half-Slim SATA SSD Module Internal (16GB)	
Display		
Resolution	2560x1600  @ 60Hz for VGA	
Interface	1xVGA (DB15)	
Wireless Communication		
WLAN	802.11 b/g/n Wireless Module, external antenna	
Bluetooth	Bluetooth 4.0 module, with external antenna	
Cellular Data Module	4G/LTE CAT1 Cellular Module with SIM slot and two external antennas	
RF Module	Parker SensoNODE Low Power Wireless Module with external antenna	
I/O		
Ethernet	2x10/100/1000-BaseT(RJ45)	
USB	2xUSB2.0 Host (Type A)	
Audio	HD Audio, 1xMIC in 3.5mm, 1xline Out 3.5mm	
COM Port	1xRS232/422/485 (Full Function, DB9); 1xRS232/485 (2 wires on Green Terminal)	
CAN	1xCAN 2.0b	
Alarm	Buzzer Out	
SD card	1xSD card Slot	
RTC	Supported	
Control	Reset Button on the top	
GPIO	Reserved GPIO (terminal)	
UART	1x full function UART use DB9	
Accelerometer	On Board Accelerometer, 3-Axis	





## SensoNODE™ Gold

## Gateway System

	SDAMAC SDAMAC		
Specifications	Description		
Security			
Security	TPM module		
Software			
OS	Secured Embedded Linux		
Applications	Parker Voice of the Machine Edge software		
Power			
Input	DC12 / 24V(9-36V), Locked Power Jack		
Consumption	6W (Pulse8W), Sleep 2W. (without LTE,GPS,WLAN)		
Mechanical			
Dimensions	176x101x52mm (Box)		
Install Brackets	198x101x52mm		
Weight	0.6Kg (1.2Kg package Kit)		
Enclosure	Aluminum Alloy with Black Color		
Environment Cond			
Temperature	Operating: -20°C ~ +60°C, Storage:-40°C ~ +85°C		
Humidity	5-95%RH at 25-35 (Non-Condensation)		
Cooling Mode	Fan less, Heat Sink		
Approvals	UL, FCC Class B, CE, RoHS, and PTCRB Compliance		

#### Repeater



- Primary use as network repeater [range extender] for all sensors joined to gateway receiver
- Support for up to 250 sensors at one hop each
- Robust overmolded design for harsh environments

Part Number	W	D	Н	L
SNREN-2	2.75" [70mm]	1.81" [46mm]	.53" [13mm]	3.12" [79mm]





#### Features:

- Supplies continuous power to sensors.
- Used with IEC/UL 508 Class 2 power supply.
- Easy upgrade eliminates the need for battery replacement.
- Extends temperature range over batteries.
- FCC, IC, and CE certified when used with SensoNODE products.

Technical Data	
Part Number	SNWP2-2
Wire Length	9.8 ft [3m]
Temperature Range	-40°F-185°F
Input Power	5-36 Volts DC
Output Power	3 Volts DC
Connection	Flying lead 24 AWG Wires
Form	CR123A Battery



## SensoNODE<sup>™</sup> Sensors - Blue and Gold



SCC-255



SCC-260

#### SensoNODE Accessory Case

Part Number	L	W	D	Case
SCC-255*	14"	11.5"	5″	Blow Molded Case
SCC-260*	16.5"	13"	7"	Ruggedized Case with Room for Tablet

\*Sensor products not included.

## Battery (CR123A)

	Part Number	Technology	Voltage
	QX-008-121	Lithium Ion	3.00V

## EMA3 Series – Test Port Couplings

#### Male Pipe Thread

	122
a comp	400
"Announcember"	1000
A 1895 C	2000
Stringer	Sec. 1
31100.000	-
	1
- Children and a	
	A second

#### Part Number Port Thread Size Wrench Flats Interface Thread Size **Overall Length** Weight EMA3/1/8NPT 1/8-27NPT 17 M16X2.0 1.81" [46mm] 0.15lb [.07kg] EMA3/1/4NPT 1/4-18NPT 17 M16X2.0 1.98" [50.3mm] 0.16lb [.07kg]



#### **SAE Straight Thread**

Part Number	Port Thread Size	Wrench Flats	Interface Thread Size	Overall Length	Weight
EMA3/7/16-20UNF-2A*	7/16-20UNF	17	M16X2.0	1.88" [47.8mm]	0.15lb [.07kg]
EMA3/9/16-18UNF-2A*	9/16-18UNF	19	M16X2.0	1.88" [47.8mm]	0.17lb [.08kg]

\*O-Ring seal on port



#### **EMA Gauge Adapter** Part Number Port Thread Size Wrench Flats Interface Thread Size **Overall Length** Weight MAVMD1/4NPT-MA3 1/4-18NPT 19mm M16X2.0 2.22" [56.4mm] 0.18lb [.08kg] SCA-7/16-EMA-3 M16X2.0 1.60" [40.64mm] 0.15lb [.45kg] 7/6-20 19mm

Note: Consult QCD or Catalog #3800 for additional accessories and port options.





#### **PD** Couplings

Couplers- Female Thread										
Body Size	Part Number	Thread Size	Overall Length	Wrench Flats	Largest Diameter	Weight				
1/8	PD240	7/16-20 UNF	2.12"	0.8″	0.96"	0.26lb				
1/8	PD242	1/4-18 NPTF	2.12"	0.8″	0.96"	0.25lb				

Nipples- Female Pipe Thread										
Body Size	Part Number	Thread Size	Overall Length	Exposed Length	Wrench Flats	Largest Diameter	Weight			
1/8	PD322	1/8-27 NPTF	1.48"	0.78″	0.56"	0.65"	0.06lb			
1/8	PD342	1/4-18 NPTF	1.63"	0.93"	0.75"	0.87"	0.12lb			

Nipples- Male Pipe Thread										
Body Size	Part Number	Thread Size	Overall Length	Exposed Length	Wrench Flats	Largest Diameter	Weight			
1/8	PD323	1/8-27 NPTF	1.55"	0.85"	0.69"	0.79"	0.17lb			
1/8	PD343	1/4-18 NPTF	1.48"	0.78"	0.69"	0.79"	0.06lb			
1/8	PD363	3/8-18 NPTF	1.50"	1.13"	0.81"	0.96"	0.09lb			

#### Nipples- Male Straight Thread



Body Size	Part Number	Thread Size ORB	Overall Length	Exposed Length	Wrench Flats	Largest Diameter	Weight
1/8	PD341	7/16-20 UNF	1.60"	0.90"	0.69"	0.79"	0.08lb
1/8	PD361	9/16-18 UNF	1.32"	0.62"	0.69"	0.79"	0.06lb

Note: Consult QCD or Catalog #3800 for additional accessories and port options.













## Parker Fluid Connectors Group

**Your complete source** for quality tube fittings, hose & hose fittings, brass & composite fittings, quickdisconnect couplings, valves, and assembly tools, locally available from a worldwide network of authorized distributors.

#### **Fittings:**

Available in inch and metric sizes covering SAE, BSP, DIN, GAZ, JIS, and ISO thread configurations, manufactured from steel, stainless steel, brass, aluminum, nylon, and thermoplastic.

#### Hose, Tubing, and Bundles:

Available in a wide variety of sizes and materials including rubber, wirereinforced, thermoplastic, hybrid and custom compounds.

#### Worldwide Availability:

Parker operates Fluid Connectors manufacturing locations and sales offices throughout North America, South America, Europe, and Asia-Pacific. For more information on SensoNODE and Voice of the Machine products: Visit: Parker.com/ConditionMonitoring

**Call:** (763) 544-7781

# For more information on **SensoControl Wired Diagnostic** and **Control** products:

Visit: Parker.com/SensoControl Call: (763) 544-7781

Have questions or need help? Sign into our Condition Monitoring Service Desk.

Solutions.Parker.com/IoT-Support

Sales of **SensoNODE** Sensors and **Voice of the Machine** Software in U.S., Canada and Europe. Consult QCD for other regions.

© 2020 Parker Hannifin Corporation



Parker Hannifin Corporation **Quick Coupling Division** 8145 Lewis Road Minneapolis, MN 55427 phone 763 544 7781 fax 763 544 3418 parker.com/conditionmonitoring Catalog 3864/USA 4/20